

All Things Airbrush

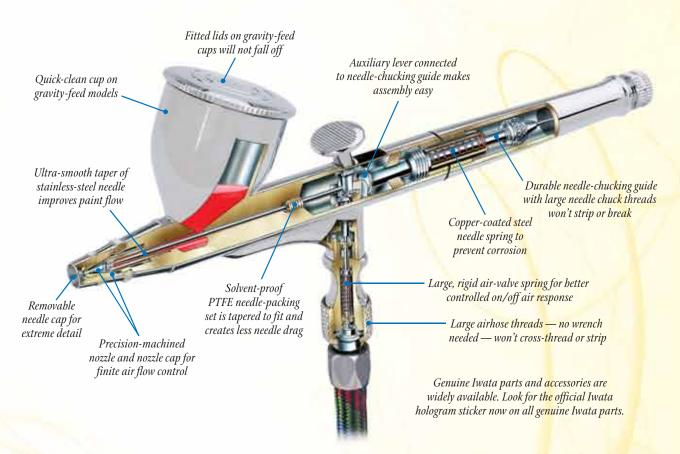
Iwata

by ANEST IWATA



Genuine Quality and Performance

Trusted By The Industry's Leading Airbrush Artists




Stipple Patterns











Unique, controlled stippling achieved by removing the nozzle cap and needle cap, then adjusting the air pressure.

An entire range of stippling effects can be sprayed, from very fine to coarse textures.

What Makes The World's Top Artists Insist On Iwata

PERFORMANCE

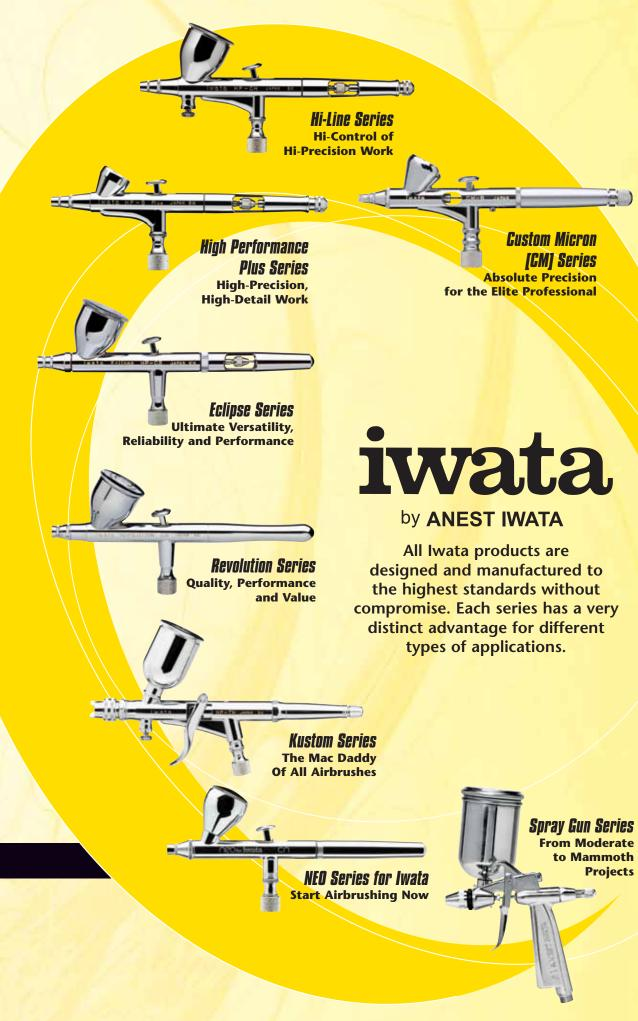
Brilliant performance backed by exceptional customer service and technical expertise.

PASSION

Our passion sets us apart. And drives us to create inspired products for artists like you.

COMMITMENT

Our tireless dedication and enduring commitment help you to always be at your creative best.



The World
Leader in
High-Quality,
Professional
Spray
Equipment



IWATA Premier Service Plan

lwata offers the industry's best customer service and the most comprehensive product warranties.

If anything should go wrong, know that we take pride in backing all of our products with exceptional repair and technical support.

techsupport@iwata-medea.com 503-253-7308 M-F 8:00AM - 4:00PM Pacific Time

Airbrushing Acrylics on Canvas

Using acrylic paints in an airbrush is actually quite common in the arts-and-crafts fields. Noted artist, author and airbrush instructor Robert Paschal uses the HP-C Plus, coupled with a Power Jet compressor, for creating illusions of shadows, adding highlights and creating special effects.

Since acrylic paints are heavy-bodied by nature, they need to be thinned a bit before spraying, and typically require an airbrush with larger tip/needle combinations. When working on small areas, the Eclipse gravity-feed (HP-CS, HP-BS) and side-feed (HP-SBS) brushes are great for details, while the bottom-feed HP-BC Plus and Eclipse HP-BCS are ideal when doing background work or when larger volumes of paint are required.



Robert Paschal www.arttalk.com

"When airbrushing on canvas, artists' acrylic colors are a preferred medium. They can be thinned easily to a sprayable consistency. They dry quickly so you can work fast. They are flexible and have good adhesion. And they work well on raw, gessoed or prepared canvases. Acrylic colors are waterproof, permanent and will not fade. When spraying acrylics for small, detailed areas, I recommend the gravity-feed HP-C Plus. And for spraying larger areas, I recommend the bottom-feed Eclipse BCS.

The airbrush is an excellent tool for casting shadows. It delivers the soft granular spray required for creating the illusion of objects floating in space. I recommend the gravity-feed Iwata HP-C Plus to achieve these effects because the softer the spray, the better the illusion. The airbrush is also ideally suited for the development of a hard edge when painting with acrylics – simply airbrush along a masked area to capture the spray. The tighter the mask is attached to the work surface, the harder the edge will be. Acrylics can be sprayed along stencils and masks without fear of bleeding."

Airbrushing Watercolors

Watercolors are one of the most natural mediums for use with an airbrush because it's a transparent media and airbrushes apply colors in a transparent fashion. Respected artist, lecturer and avid golfer Kirk Lybecker says, "Airbrushes are often used to enhance places where watercolors are weak like in washes."

Lybecker, who often works with watercolors, prefers the Custom Micron CM-SB and CM-B because of their phenomenal control and powers them with a quiet Shark compressor. Lybecker sometimes uses a CM-C for slightly larger areas and an RG-3 mini spray gun for blocking in larger background areas. Casual airbrush users painting with watercolors may prefer the gravity-feed HP-C Plus or HP-B Plus, which allow for spraying at low air pressures to maximize coverage and minimize over-spray. Both of these airbrushes work extremely well with the Smart Jet or Power Jet compressors.



KIPK Lybecker www.lybeckerstudios.com

"Using an airbrush in a watercolor painting is a natural marriage. Watercolors are thin and flow easily even through the finest of airbrushes. If you are tired of drab washes, enhance your washes with the use of an airbrush to fortify the color, such as getting deeper blues in the sky. You can also accentuate details like picking out smaller shadows. And, most importantly, you can build layered colors so that you can get the depth and intensity of an oil painting with watercolors.

I use Iwata Custom Micron airbrushes because they are **a perfect blend of the capacity to do extremely fine details and subtle blending, and for their easy cleaning and maintenance.** The low air-pressure use allows me to do a lot of work without having to use frisket film or similar masking mediums.

The RG-3 mini Spray Gun gives me excellent control for large sprays, allowing for even, subtle background sprays."

Illustration

Illustrations are typically commercial and designed for eventual reproduction. These artistic renderings are often done on illustration board, paper or similar substrates, most likely using thin paint, inks or dyes.

An illustrator like Michael Cacy uses the CM-B or CM-SB for the finest detail work since they perform well at extremely low air pressures. The CM-C, HP-B Plus and HP-SB Plus can be used for detail and general rendering purposes, while the HP-C Plus is good for some detail and background coverage. These models are all good for working on small- to medium-sized work, which is typical for illustration.

Professional illustrators often rely on powerful, yet silent compressors with air-storage tanks for consistent and uninterrupted airflow like the Power Jet and Shark compressors.



Michael Cacy

"The Eclipse CS is a dynamite airbrush for over-painting oil-based colors over the top of my illustrations. Using a rub out or pick-up technique with a kneaded eraser lifts up the oils, revealing the under painting. This technique adds another dimension to my work. Once airbrushed on, you can control the drying time, meaning that you can start rubbing out an area almost immediately. Also, by airbrushing you have more control because you can gauge the value – it can be more subtle or pronounced than it would be if it were brushed over.

I use the Iwata Custom Micron for all critical work, such as precise detail. The Iwata HP-C Plus is without a doubt the best all-around illustrator's airbrush ever."

Murals

Mural painting is typically done with airbrushes that have larger fluid capacities and with spray guns. Designer, mural painter and artist A.D. Cook prefers the RG-3 and W-101 spray guns, and uses a variety of other airbrushes, including the HP-C Plus and Custom Micron like the CM-SB. He powers his wares with a Shark compressor.



A.D. GOOK www.ADCook.com - www.ADCookFineArt.com - www.AirbrushTour.com "My paintings are very time consuming. Iwata airbrushes are reliable, easy to maintain and comfortable, making them easy to use for long periods of time. I have always believed in using the best equipment for the job at hand. To cover large areas of the surface with precise gradation or other special effects, the RG-3 or W-101 are indispensable. For detailed work, I prefer to use the Iwata HP-BC Plus because I can make quick color changes. Special projects require the use of my Iwata Custom Micron airbrushes."

Which airbrush and compressor are best for me?

iwata

To answer this question, many different factors need to be taken into account.
Finding the right airbrush for the right application can help make your project turn out perfectly.

Here are some suggestions for airbrushes and compressors for different applications. Product combinations are based on typical techniques, and basic assumptions are made for type of paints being sprayed and at typical operating air pressures for each application.

Please note this is just a starting point and may not indicate the personal preference of certain users or professionals in different areas of expertise.

Automotive

Individualism and creative expression turn vehicles of today, cycle tanks and custom auto painting into works of art. Artist, author and instructor Craig Fraser of Kal Concepts is at the forefront of this creative movement that's rapidly growing in popularity. The Kustom Eclipse CS is the workhorse of his studio, while the CM-C Plus allows for the greatest details.

The side-feed Eclipse HP-SBS (Autographics version) is quickly becoming a mainstay in the field because of its 1 oz. side-mounted bottle, which allows for greater vision of the work since you can see directly over the nozzle. The Power Jet and Shark compressors lend themselves well to casual workloads.

Iwata's arsenal of various Spray Guns rounds out the offerings for this type of work. Fraser is also the designer of the haunting SkullMaster Series Freehand Airbrush Templates from Artool.



Craig Fraser www.gotpaint.com

"Though I've tried many brands of airbrushes in the last 10 years, I can truly say I haven't found a brush that can rival the accuracy and durability of my Iwatas. Whether I'm painting with automotive urethanes or my water-based Com-Art Colors, the Kustom Eclipse CS is the workhorse of my studio. Not only does it deliver consistent fine lines and details that I demand, it also maintains that consistency for many years.

I've always been impressed with the Custom Micron for the incredible detail work it allows me to do. The Autographics side-feed and top-feed models of the Eclipse series allow for added versatility and work great with solvent-based urethanes and toners.

At Kal Koncepts/Air Syndicate, we have been using the LPH Automotive Spray Guns successfully for the past six years. Iwata is the rare company with a complete line of guns and airbrushes where every model is a winner. Whether you need razor-sharp detailed illustration or full-tilt custom automotive spraying, Iwata's arsenal has the gun for every job."

Signs

Because of Julian "Mr. J" Braet, Bob Bond, Butch Anton, David Shaw and Jay Landsberg, using an airbrush in sign making has become a popular tool for creative solutions. The Eclipse HP-BCS and the Power Jet compressor are the preferred choice for most sign-making professionals.

Special effects on vinyl signs like fades and color blends are easily achieved with an airbrush. Sign makers also like the HP-C Plus and Eclipse HP-CS for highlights and quick special effects, and for touching up plotted images.

Both of these airbrushes run well with the Smart Jet compressor for light applications, but serious "power users" prefer the Shark compressors.



lulian "Mr. J" Braet

"The airbrush is a great tool for adding highlights and dimension to the lettering on signage, vehicle lettering and vinyl graphics. Using an airbrush adds color faster and makes creating special effects easier. Light background sprays for panels and additional special effects are easily achieved with an airbrush.

I use the Iwata Eclipse HP-CS because it is the easiest to use and it's **the best all-around** airbrush for sign makers of all skill levels. I use the Iwata RG-3 for large areas, basecoats and backgrounds, and also for putting on topcoats and clear-coats."

Beauty Art

The airbrush has become a significant tool for progressive beauty professionals. Commonly used in the film industry, airbrushes are now finding a home in the modern make-up artist's repertoire, creating flawless glamour looks on all skin types, including difficult complexions.

In contemporary salons and spas, body spraying is in tremendous demand as Airbrush Sunless Tanning replaces harmful UV rays as the bronze of choice for modern, health-conscious men and women.

Airbrush tattoo products by Medea and Artool offer an alternative to the real thing and are fun and easy to apply. Multifaceted artist, author and instructor Pamela Shanteau takes it to a new level with elaborate body art using a combination of airbrushes. Using the Eclipse HP-CS, HP-BS and HP-BCS powered by a Power Jet compressor, Pamela rides the cutting edge in her body art designs.



Laura Glass

"Iwata has specialized, multi-purpose airbrushes for all of my endeavors in the world of beauty. For foundation make-up application, I like to use the Eclipse CS and the HP-C Plus for its smooth atomization and ability to handle heavier make-up formulations. For airbrush tanning, I prefer the high output of the Eclipse BCS, but the Revolution BCR is also good as it has the finest atomization in its price range.

For fingernail art, I use several brushes in Iwata's High Performance Plus Series because of their ability to use minimal air pressure and small amounts of paint for small, detailed work. The HP-A Plus is great for fine detail close-up work, the HP-B Plus is a great general purpose nail art brush, and the HP-C Plus is the best choice when working with heavier paints or when mixing your own colors.

And whether I am working on faces, bodies or fingernails, the Custom Micron has truly taken me to new levels while working in fine detail with precise control. It is the crème de la crème of airbrushes."

T-Shirts

Textile paints, like Medea Textile colors, that are used for painting T-shirts are made with heavier-bodied pigments similar to acrylics and require larger tip/needle combinations, as well as powerful air compressors.

Mark "The Shark" Rush, textile painting guru and designer of the Great White Shark compressor, prefers his fleet of 15 Iwata Eclipse BCS airbrushes and his own Great White Shark compressor. The Eclipse HP-CS proves to be a good choice for spot details and highlights. World-renowned artist and instructor Jurek is an avid HP-BC Plus user when painting textiles.

The compressor recommended for textiles is the Shark compressor. While others may do some light duty such as home T-shirt painting, they will burn out if subjected to long hours at higher air pressures.



Mark "the Shark" Rush www.bigairbrush.com

"I've been airbrushing T-shirts for over 30 years and have seen a great evolution in equipment over the years. When you paint the volume of T-shirts I do, you must use equipment that is dialed in for speed as well as reliability.

I use a fleet of 15 Iwata Eclipse airbrushes and a Great White Shark silent air compressor from Iwata-Medea to meet my commercial airbrush needs. From fine lines and dagger strokes to broad multi-colored backgrounds, the Eclipse BCS does it all. **Time is money in my business, so I use the best airbrush equipment made.**"

RC Cars

lwata now has airbrushes made exclusively for the new user and part-time airbrusher – the Revolution Series. The Revolution airbrushes include all of the quality and performance that made lwata famous and are affordably priced. With the quality, performance and value of both gravity- and siphon-feed models, hobby and model builders will appreciate the fantastic finish that can be achieved. Painters who want more detail may choose to step up to the Eclipse and/or HP Plus Series.



Larry Genova www.kustomrcgraphics.net

"I use the Iwata HP-C Plus for detail shadowing, the Eclipse HP-BCS for large cover areas and the Eclipse HP-CS for normal shadowing.

I get emails all the time asking what airbrush I suggest someone should buy to start airbrushing with. I always reply Iwata for sure! Reason: I am self taught and I bought all the others when I was starting out. When I finally bought an Iwata, that was it, I was hooked. **Buy the best the first time!**"

Model Railroad

Model train enthusiasts who want fine detail use the Custom Micron CM-B and also the HP-SB Plus powered by the Sprint Jet, Smart Jet or Power Jet compressors.



Alan Houtz

"As a custom painter I have seen the desire for museum quality models increase dramatically. **Iwata airbrushes from the Eclipse CS to the Custom Micron B give me the flexibility to achieve any level of detail I can imagine**, and give my customers the highest quality finishes on their models."

Static Scale Models

The resurgence of plastic-model-kit and resin-kit building has created a need for new advances in airbrush technology. No more slapping on paint with a brush — realism is the goal and an airbrushed finish is the answer.

An avid resin-kit builder and a contributing writer to many hobby magazines, Tom Grossman frequently uses the Revolution CR, powered by a Smart Jet compressor. The gravity-feed Eclipse CS allows for excellent detail with modestly heavy pigments, yet also allows for large background coverage.

Master model makers find that they prefer the finest details and often use the HP-SB Plus and also the CM-C in their work. Subtle shading and weathering are common uses for these two airbrushes, especially when powered by the Sprint Jet, Smart Jet or Power Jet compressor. Advanced users want the flexibility of a Shark compressor in their studios.



Tom Grossman

"Scale models come in polystyrene, resin, vinyl and/or metal. They also come in all sizes and subjects and each have something to offer. The finest finishes are best accomplished with the help of a good, reliable airbrush. **The Iwata line has a great airbrush for every modeling need, skill level and budget.**

Iwata products work well with a variety of mediums. I like acrylics for their user and environmentally friendly chemistry. Com-Art transparent and opaque paints are great for effects and shading like weathering and flesh tones. Iwata airbrushes can deliver the same great performance with enamels and lacquers, too. I like the quick clean-up between colors with gravity-feed designs and the small amount of paint that can be used. After all, it's not the paint job, it's the touch up that makes a kit come to life.

The affordable Revolution CR fits the bill for base coats, simple schemes and basic stencil work. An Eclipse HP-CS is my choice for most other modeling applications because of its greater control and versatility. When it's time for some fine detail, crisper lines without masking and work with smaller scale subjects, I use an HP-C Plus."

Cake Decorating / Bakery Industry

There has been a recent resurgence in the popularity of cake decorating and other forms of sugar art. The airbrush has been a proven time saving tool. Not only are artists using food coloring, which runs as thin as water, but also using cocoa butter, which must be heated and cools hard very quickly. The challenge is very difficult but very rewarding with the right tools.



Bobby Martin

"When I airbrush on buttercream frosting, I only get one shot, so I prefer the Neo gravity feed. I can run the thinnest food coloring at the lowest pressure and not worry about blowing buttercream off the cake. It is so easy to maintain, and you can't help but appreciate the quality of the most affordable airbrush on the market. When you want to make the impossible possible, I grab my Eclipse and I can airbrush the most elaborate work directly on chocolate as well. The Eclipse is the most versatile airbrush and has been my go to airbrush for years, and has proven to have limitless potential for all forms of sugar art."

Taxidermy And Woodcarving

Taxidermists use airbrushes for all different types of works from patterns on fish to subtle shading. Typically taxidermists prefer the Eclipse HP-BCS and the Eclipse HP-CS because of their versatility. They also use the HP-C Plus and HP-B Plus for subtle details. Users with a preference for single-action select the Revolution SAR.

Because of the style of work, more control of the air compressor is usually required. The powerful and reliable Power Jet is great for casual taxidermy uses while the high-powered Shark compressors are popular choices for larger, busier shops.

Professional woodcarvers often compete for tremendous cash prizes. They require the ultimate in precision and fine-tuned control. The Custom Micron Series (CM-B, CM-SB and CM-C Plus) airbrushes are the best choice for these users. These airbrushes are best powered by any of the Iwata Studio Series Power Jet compressor models.



Jeff Lumsden World Taxidermy Champion

"I have found the Iwata Eclipse HP-SBS to be the best airbrush for 'all' of my taxidermy finishing. **It is extremely reliable** and was designed as a detail airbrush for acrylic paints. Besides its flawless performance for general shop use and detail fish painting, it offers 360-degree 'no spill' painting and left or right side cup ports!"

Stenciling And Decorative Painting

Sponges used to be the only choice when it came to stenciling, and decorative painters stuck with their bristle brushes. When artist and instructor Sheri Hoeger (the Mad Stencilist) began using an HP-C Plus airbrush and then craft guru Lindy Brown became enthused about her Eclipse HP-BCS and gravity-feed HP-BS, the airbrush became an essential tool.

Lindy Brown powers her airbrush with an Iwata Studio Series Smart Jet air compressor. Crafters, stencilers and decorative painters will also appreciate the virtues of the Eclipse HP-CS and Revolution SAR for spraying heavier paints. Compressors, like the Sprint Jet, make airbrushing affordable. Professionals with studios or shops might prefer a Power Jet or Shark compressor.

And So Many Other Uses...

Every day we discover new and unique uses for airbrushes from our customers.



For the elite professional who demands precise and accurate control of very detailed spraying, the Custom Micron Series is built to be the "best of the best," hand-tested and adjusted by the world's leading airbrush technicians. Special machining processes along with the meticulous hand-fitting of the parts create an airbrush with superb atomization and incredible control. By removing the crown cap and nozzle cap, these airbrushes will spray an entire range of stipple effects, from very fine to coarse textures.



Perfect Performance that's Simply Unmatched

The next evolution of peerless performance. Inspired by the already proven, industry-leading Custom Micron series, the Custom Micron CM-C Plus drives automotive and illustration airbrushing into the future with innovative features that have to be experienced to be believed.



Iwata Custom Micron CM-C Plus — ICM 4500

- Using the same matched-head assembly as the other trusted Custom Micron airbrushes, the Custom Micron CM-C Plus has the same precise feel that's entirely unique to a Custom Micron airbrush
- A breakthrough technology, the Micro Air Control (MAC) Valve enables infinite control of the airflow at the head of the airbrush, which provides even more control of stippling, fine details and finely atomized background spraying
- The solvent-proof PTFE needle packing allows for the use of automotive or other solvent-based paints
- The funnel shape of the redesigned gravity-feed cup lets the airbrush be used effectively with only a couple drops of paint, ensuring a fast and thorough clean up
- A cutaway handle enables users to grab the needle-chucking nut and quickly pull back the needle to flush paint out of the cup and paint passageways for a quick and easy clean up



- Ideal for professional use where heavier paints are required (.23-mm nozzle) or when larger work is being created
- The Iwata Custom Micron matched-head system ensures superior atomization
- Features a larger 1/3 oz. (9 ml) gravity-feed color cup for working with large volumes of paint



Custom Micron



Iwata Custom Micron CM-B — ICM 2000

- The smallest nozzle and needle combination (.18-mm) for the most precise and accurate control of detail spraying
- Features a 1/16 oz. (1.8 ml) gravity-feed cup that cleans quickly for rapid color changes
- A highly polished, hardened stainless-steel needle provides an exceptionally smooth transition from detail to mid-range spraying



Iwata Custom Micron CM-SB — ICM 3000

- The same features of the Custom Micron B except it has a 1/8 oz. (3.5 ml) side-feed cup, which is engineered for right- and left-handed use
- Because it is side-fed, a view directly over the top of the airbrush allows for up-close,
- For larger artwork, the Custom Micron versatility is enhanced by an optional 1/4 oz. (7 ml) side-feed cup, 1/2 oz. (14 ml) gravity-feed cup or a 1 oz. (28 ml) siphon bottle

Custom Micron Head System

of the hand-matched head system means tested and adjusted until the spray characteristics are systems can be purchased to ensure the Custom Micron





For more information visit iwata-medea.com For more information visit iwata-medea.com



Featuring the ultimate in air control directly at the nozzle with Iwata's Micro Air Control (MAC) Valve Technology, the Hi-Line Series doesn't just change air pressure instantly – it changes the way you airbrush.

Designed for artists who need extreme control of detailed spraying, this series uses larger diameter threads on the nozzle than the High Performance Series. This makes the nozzle much stronger when tightening it onto the airbrush and ensures better centering of the nozzle when it screws onto the airbrush body.

The Hi-Line Series is made with PTFE needle packing, a dual-purpose cutaway, pre-set handle and one-piece auxiliary lever/needle



Micro Air Control (MAC) Valve

A breakthrough technology, the Micro Air Control (MAC) Valve enables infinite control of the airflow at the head of the airbrush, which is different than just regulating the air pressure at the compressor.

- Lets users spray a coarse stippling effect to full atomization with a quick turn
- For fine line or detail work, it can be adjusted to create the optimum airflow for maximum control of the paint output
- By fully opening the MAC Valve, quick cleaning or wide background spraying can be achieved









• The larger nozzle and needle makes this an ideal airbrush for spraying a variety of paints from watercolors to solvent-based automotive paints





Performance Assembly

Each nozzle is precisely made on the industry's most sophisticated machinery. They are hand-tested to assure accurate control and fine atomization of the spray, and they are self-sealing, which eliminates the need for messy sealers. Unlike conventional brass nozzles, steel alloys are more durable and resist damage from harsh chemicals.





Renowned as the professional's workhorse, the popular High Performance Series has been pumped up with these inspired features:

- Dual-purpose, cut-away and pre-set handle for easy clean up and precise control of paint flow
- PTFE needle packing for automotive or other solvent-based paints
- Larger threads on the nozzle offer a more secure fit and better centering of the nozzle
- Redesigned tapered gravity-feed cups ensure easy clean up and more efficient paint flow
- Single-piece auxiliary lever/needle-chucking guide provides easy assembly







Iwata High Performance Plus HP-SB Plus — H 3001

- Similar to both the HP-A Plus and HP-B Plus, except it has a 1/8 oz. (3.5 ml) side-feed color cup
- Side-feed cup allows right- or left-handed use, and for slow detail spraying and better vision of the work surface
- Optional 1/4 oz. side cup, 1/2 oz. gravity cup or a 1 oz. siphon bottle add to the versatility of this airbrush





- A practical choice for most airbrush uses
- Its larger 1/3 oz. (9 ml) gravity-feed cup and larger (0.3-mm) needle/ nozzle configuration allow for use with most media
- An airbrush that does it all from fine hairlines to finely atomized background spray, along with an entire range of stippling effects
- The gravity-feed cup is useful for mixing custom colors and allows quick color changes
- Short paint passageway from the cup to the front of the airbrush gives it a responsive feel and allows it to be one of the quickest cleaning airbrushes in the industry



Iwata High Performance Plus HP-BC Plus — H 5001

- A high-detail, high-precision, bottom-feed airbrush for artists who need quick color changes with a certain set of colors
- Similar in spray characteristics and needle-nozzle size to the HP-C Plus, it has very good atomization and is extremely reliable





Descended from greatness, the HP Plus Series remains the cornerstone of the Iwata line and continues the legacy of the original HP Series.

The original HP Series established the Iwata name in the creative field over 30 years ago. It seems every artist or graphic designer had one. To this day, many artists are still using their original Iwata HP model.

And not only do Iwata airbrushes endure, but Iwata always strives for innovation to improve the creative process.



For more information visit iwata-medea.com

iwata o Eclipse

Ultimate Versatility, Reliability and Performance

The multi-purpose, high-paint-flow, versatile airbrushes of the Eclipse Series cover a wide range of uses. Because they can spray heavier paints and achieve a fine line as well as a 2" wide pattern, they are well suited for just about any application or project. These are the most popular lwata airbrush models due to their versatility, not to mention that they get such a varied spray pattern from just one size nozzle and needle.





Iwata Eclipse HP-SBS

ECL 3500 — Airbrush and 1/8 oz. side-mount cup
ECL 3550 — Autographics - Airbrush, 1/2 oz. side-mount cup
and 1 oz. siphon-feed bottle

- Side-feed airbrush features a 0.35-mm needle and nozzle combination with the option of four cup sizes the standard 1/8 oz. side cup, a 1/4 oz. side cup, a special 1/2 oz. gravity-feed side cup or a 1 oz. siphon-feed bottle
- Ideal for custom automotive graphics and murals, as well as for fine-arts work that requires custom color mixing and thicker paints
- The Autographics version of the HP-SBS is similar to the standard HP-SBS except it comes with a large 1/2 oz side mount, gravity-feed cup and a 1 oz. siphon-feed bottle



Iwata Eclipse HP-BCS

ECL 2000 — Airbrush and bottle only
ECL 2001 — Airbrush, bottle, hose, cleaner and paint

- \bullet Bottom-feed airbrush features a 0.5-mm needle and nozzle combination
- Sets the industry standard for high-performing, general-purpose, high-paint-flow airbrushes
- Versatile, reliable performance this airbrush does it all

Iwata Eclipse G-Series — Unique, Big-Time Performance

With a unique "pistol-grip" feel, the Eclipse G-Series airbrushes look like a miniature spray gun, but spray and perform like a large airbrush with their 0.3 - 0.6-mm stainless-steel nozzle.



Iwata Eclipse G3 — ECL 9100

- Works with most twin-piston airbrush compressors like the Iwata Studio Series Power Jet Compressors
- True center-post gravity-feed airbrush
- MAC Valve for precise control of air and spray
- Gives a true fan pattern spray like most spray guns
- 0.3-mm stainless steel nozzle
- Twilight-chrome finish
- Kit Includes: Iwata Eclipse G3 Pistol-Grip Airbrush-Gun, 4oz. stainless-steel cup and lid
- Uses BT 050 spray gun hose



Iwata Eclipse G5 — ECL 9200

- Works with most twin-piston airbrush compressors like the Iwata Studio Series Power Jet Compressors
- True center-post gravity-feed airbrush
- MAC Valve for precise control of air and spray
- Gives a true fan pattern spray like most spray guns
- 0.5-mm stainless steel nozzle for heavier paints
- Twilight-chrome finish
- Kit Includes: Iwata Eclipse G5 Pistol-Grip Airbrush-Gun, 8oz. stainless-steel cup and lid
- Uses BT 050 spray gun hose



Iwata Eclipse G6 — ECL 9000

- Equipped with a long tapered needle that ensures a smooth transition between fine-to-wide background spray
- Utilizes a dual-purpose air cap and a fan adjustment valve that lets the airbrush spray a round or fan pattern
- The round pattern is useful for painting graphics, while the oval or fan shape creates a smooth background spray
- Uses a special fitting so airbrush bottles can be used instead of a gravity-feed cup (optional gravity-feed cups available), allowing for multiple color bottles to be interchanged quickly without having to clean a cup thoroughly – another unique feature for this model
- Uses BT 010 airbrush hose



iwata) Eclipse

Eclipse Nozzle/ Head Assembly

The drop-in hardened self-centering for perfect alignment and quick, easy assembly. High-paint flow, coupled with ultimate control through the entire spray range, is Iwata's trademark with the Eclipse style of airbrushes. With the interchangeable 0.35-mm high-flow nozzle/needle combination, even finer detail and control can be achieved (excludes the Eclipse G-Series).





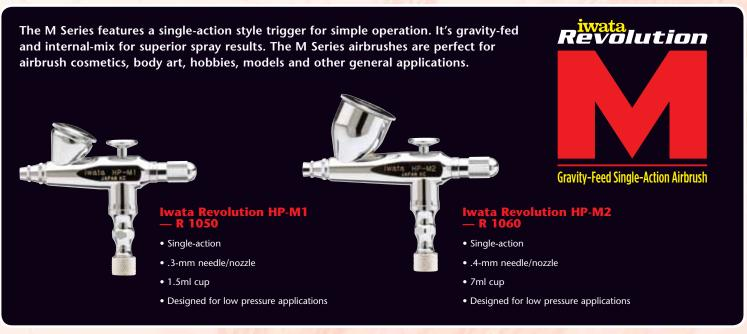
Quality, Performance and Value

Start off airbrushing with the industry leader — Iwata. Made for users at all levels, the Revolution Series features top-of-the-line airbrushes at a great value. With breakthrough technology and performance, these airbrushes outperform all others in their price range.

Iwata Revolution Airbrushes Feature:

- Internal mix airbrush
- Ergonomic handle design
- Fine detail to 1-1/2" spray pattern
- Larger nozzle and needle combination (0.5-mm) makes for easier spraying of thicker or heavier paints
- Smaller nozzle and needle combination (0.3-mm) on AR and BR makes for easier spraying of thinner paints
- Redesigned trigger mechanism and larger needle-chucking nut for easy assembly
- Replaceable internal PTFE needle packing for use with solvent-based paints
- Value-priced









<u>Revolution</u>

High-Performance Assembly

Even at Revolution's value price, you get the same Iwata quality and performance. Each nozzle is precisely made on the industry's most sophisticated machinery. They are hand-tested to ensure accurate control and fine atomization of the spray, and they are self-sealing, which eliminates the need for messy sealers. Unlike conventional brass nozzles, steel alloys are more durable and resist damage from harsh chemicals.



For more information visit iwata-medea.com



Kustom painting takes pole position with the Iwata Kustom Series that sports large cups and shines in atomizing solvent-based paints. PTFE packing, large cups, pre-set handles and taller triggers distinguish these airbrushes as Kustom.



Unique high-precision fan-pattern spray-head system

The first airbrush to create a fan-patterned spray, the TH stands alone among its peers. Triggering your imagination for auto-body touch-up and Kustom painting, the Kustom TH delivers unprecedented control of a fan pattern with a minimum of overspray, giving it a unique advantage over mini touch-up guns. Great for small areas such as chip repair, fender welds, door jams and other hard-to-reach areas.

- 0.50-mm nozzle and needle combination
- MAC Valve (Micro Air Control)
- "Fan-Patterned" air cap (fan pattern requires compressor with at least 1.2 cfm)
- "Round-Patterned" air cap
- PTFE needle packings
- Large, 1/2 oz. (14 ml) removable gravity-feed fluid cup
- Spray-gun trigger design
- Includes Pistol-Grip Moisture Filter (F A450)



Kustom Custom Micron CM Airbrush — K 9000

The mac daddy of all airbrushes, the Kustom CM is framed around the Iwata Custom Micron airbrush. The Kustom CM airbrush provides extreme control of ultra fine-line spray, silky smooth atomization and ultimate paint-flow control with hand-tuned, hand-adjusted performance.

- 0.23-mm nozzle with custom "Matched Head System"
- Large, 1/2 oz. (14 ml) gravity fluid cup
- Taller trigger for extreme control of trigger action and paint flow
- MAC Valve for precise air pressure control
- PTFE needle packings
- Includes Pistol-Grip Moisture Filter (F A450)



Kustom Hi-Line CH Airbrush — K 9100

A preferred airbrush for users who need ultimate control of fine-line work and medium background spraying, the Kustom CH boasts a MAC Valve that supplies precise air control to the head of the airbrush for ultimate control.

- Large, 1/2 oz. (14 ml) gravity fluid cup
- Taller trigger for extreme control of trigger action and paint flow
- MAC Valve for precise air-pressure control
- PTFE needle packings
- Includes Pistol-Grip Moisture Filter (F A450)



Kustom Revolution TR Airbrush — K 9400

Triggering the passion of spray-gun users, the TR airbrush proves easy to use. The long trigger provides commanding control of the airbrush spray.

- 0.30-mm nozzle
- Large, 3/4 oz. (21 ml) removable gravity-feed fluid cup
- Spray-gun trigger design
- PTFE needle packings
- Includes Pistol-Grip Moisture Filter (F A450)



Kustom Eclipse CS Airbrush — K 9300

The workhorse of the Kustom line, the CS features a large general-purpose nozzle/needle combination. Still maintaining fine-line control, the CS creates wide background sprays with fine atomization and control. Designed to spray metallic, pearlescent and base-coat paints.

- 0.35-mm nozzle
- Large, 1/2 oz. (14 ml) gravity fluid cup
- Taller trigger for extreme control of trigger action and paint flow
- PTFE needle packings
- Includes Pistol-Grip Moisture Filter (F A450)





Pistol-Grip Filter **INCLUDED**

Attaching directly onto the airbrush, the Pistol-Grip Filter is the final defense to deliver clean, dry air to your airbrush. Miniature in size, the super-fine, 5-micron filter element performs like a full-size filter separator.

The clear filter bowl allows a visual inspection of built-up moisture and is evacuated through a spring-loaded release valve – without taking the filter off the airbrush.

Comfortable in the hand, the Pistol-Grip Filter acts as a handle on the airbrush to relieve muscle tension.



For more information visit iwata-medea.com For more information visit iwata-medea.com

iwata **SPRAY GUNS**

From Moderate to Mammoth Projects

Whether you're a fine artist, production artist or a body-shop painter, lwata has a spray gun for your every need. Anest lwata, the world leader in industrial spray-gun technology, offers a complete selection of conventional and HVLP models. These guns are ideally suited for spraying gesso, varnishing paintings, murals, backgrounds, custom automotive painting, rendering signs or whatever broad surfaces need to be covered. Spray high-viscosity paints – including metallics – with ease.



Anest Iwata RG-3 Spray Gun

- RG-3 miniature, gravity/side-feed spray gun is the updated version of the popular RG-2 gun
- With the spray pattern the same as the RG-2, the major difference is the integrated cartridge-style "air-valve" set
- Includes fan pattern cap, round pattern cap sold separately
- The air-valve set can be removed like a cartridge, serviced outside the gun and easily placed back into the gun body, making it more reliable and easier to maintain
- Produces remarkable atomization with precise control of the spray pattern
- Its 4 oz. (110 ml) stainless-steel gravity cup is side-mounted and rotates, allowing for spraying horizontally, vertically or underneath surfaces
- Unlike siphon-feed guns, this gravity-feed cup will work with small amounts of paint without spitting
- Ideal for touch-up or custom automotive and motorcycle painting, illustration background spraying, large studio work and murals
- Spray pattern is from 1/8" to 2-1/2" (0.3 cm to 6.3 cm)



Anest Iwata LPH-50 Spray Gun

- Miniature, gravity/side-feed spray gun is a full-featured HVLP gun with spray characteristics similar to Iwata's popular RG-3 gun
- Using only 1.8 cfm at 13 psi, this low-air-consumption gun provides high atomization with precise control of the spray pattern and a minimum of overspray
- Features adjustable spray pattern from round to full-fan shape
- A stainless-steel nozzle, paint passage and heat-tempered needle ensure long-lasting, peak-performance spraying
- Uses the reliable and easy-to-service cartridge-style "air-valve" set, which can be serviced outside the gun and easily placed back into the gun body
- Its 4 oz. (110 ml) stainless-steel gravity cup is side-mounted and rotates, allowing for spraying horizontally, vertically or underneath surfaces
- Unlike siphon-feed guns, this gravity-feed cup will work with small amounts of paint without spitting
- Ideal for touch-up or custom automotive and motorcycle painting, illustration background spraying, large studio work and murals
- Spray pattern is from 1/8" to 2-1/2" (0.3 cm to 6.3 cm)



LPH-80 Spray Gun

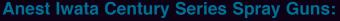
- Miniature, center-post gravity-feed spray gun is a full-featured HVLP gun with spray characteristics similar to Iwata's LPH-50 with its optional spray pattern ranging from 1.6 inch round pattern to a full 5.5 inch fan pattern (requires 1.2 nozzle conversion for 5.5 inch fan pattern)
- Using only 1.8 cfm at 13 psi, this low-air-consumption gun provides high atomization with precise control of the spray pattern and a minimum of overspray
- Features adjustable spray pattern from round to full-fan shape
- A stainless-steel nozzle, paint passage and heat-tempered needle ensure long-lasting, peak-performance spraying
- Uses the reliable and easy-to-service cartridge-style "air-valve" set, which can be serviced outside the gun and easily placed back into the gun body
- Unlike siphon-feed guns, this gravity-feed, center mount cup will work with small amounts of paint without spitting
- Ideal for touch-up or custom automotive and motorcycle painting, illustration background spraying, large studio work and murals
- \bullet Spray pattern is from 1/8" to 2-1/2" (0.3 cm to 6.4 cm) up to 5.5 inch (14 cm) with optional conversion





Anest Iwata Super Nova LS-400 Spray Gun

- Designed by Pininfarina, the slim ergonomic grip helps distribute weight and balance through the wrist, reducing the risk of repetitive strains
- Responsive trigger action gives the painter stable air-flow control during application
 accurate air pressure can be set with either the air stroke or the fluid stroke
- Designed for applying any type of material, solvent-borne or waterborne
- Delivers a consistent droplet size when atomizing
- Larger thread pattern of the air cap facilitate quick removal and refitting after cleaning
- Cup angle design guarantees perfect balance regardless of chosen cup size



- Stainless-steel paint passages
- PTFE needle and air-valve packing cartridges for easy maintenance and adjustment
- LPH-101 and -400 use a Twilight Chrome body for easy paint cleaning and maintenance
- Compact body design for lightweight, easy-to-handle characteristics
- LPH Spray Guns (HVLP technology) feature breakthrough technology for high-atomization spray



Anest Iwata Century Series W-101 / LPH-101 Side-Mounted, Gravity-Feed Spray Gun

- Capable of handling viscous materials while still producing a smooth, finely atomized spray
- Since its gravity-feed cup rotates, it allows for more flexibility in spraying horizontally, vertically or underneath spray applications
- Great for automotive clear-coating and touch-up, large studio work, gesso coatings and murals
- W-101 spray pattern up to 4" (10 cm)
- LPH-101 spray pattern up to 8" (20 cm)



Anest Iwata Century Series W-400 / LPH-400 Centerpost Gravity-Feed Spray Gun

- The backbone of the Century Series spray gun line
- Gravity-feed design provides for easy clean up, ultimate reliability and superior atomization
- Gravity-feed cups also ensure 100% material usage and can function with only a thimble full of paint
- Originally used for automotive refinishing applications, the 400 series has since become a favorite with muralists and fine artists
- Especially suited for clear-coating and base-coating
- Spray patterns up to 12" (30 cm)





What's an Anest Iwata HVLP

Spray Gun? HVLP is a designation for a HIGH volume, LOW pressure spray gun. An HVLP spray gun must have less than 10 psig at the nozzle cap. This means very little overspray will be produced, saving on paint cost and environmental hazards. Anest Iwata's innovative **HVLP** technology results in a silky-smooth, highly atomized finish.

Anest Iwata HVLP spray guns require a 2.5 HP compressor or larger to operate at their peak performance.





THE BEST AIRBRUSH FOR THE FIRST TIME USER!

Think you want to give airbrushing a try? Not sure you want to spend much to get started? The NEO Series is perfect for you.... AND you'll have a great first experience!

Iwata-Medea designed the NEO for the first time user. The NEO is very affordable, sprays great with an inexpensive compressor and is backed by the leading company in the airbrush market.

New to airbrushing? Get the NEO.







- **Gravity-Feed Dual-Action Airbrush**
- Includes interchangeable large (1/3 oz.) and medium (1/16 oz.) cups designed with a funnel shape, which makes for easy clean-up and more efficient paint flow (Airbrush will hold 1/32 oz. without a cup attached)

Technical Specifications

PSI: 1-15 psi max. pressure

Weight: 0.95 Pounds (0.43 kgs)

CFM: 0.37 CFM@ open flow (10.5 LPM)

for finer detail spraying and medium-sized spray patterns







OCO OII

NEO Air for Iwata Item #IS-30

Great for make-up, hobbies and cake decorating. Works with most gravity-feed airbrushes. Features

- Compact, portable, miniature air compressor
- Weighs less than a pound!
- Working pressure from 1 PSI to 15 PSI
- On/off and 3-speed control button
- Airbrush holder
- Air hose
- 100V—>240V power supply



iwata studio series

Sought After Features at an Affordable Price

Available for the beginning or casual airbrush user, Iwata Studio Series Compressors utilize the latest technology to fulfill your every airbrushing need. Powerful, compact and remarkably quiet, these reliable compressors, with oil-less piston motors, are low maintenance and affordably priced, meaning artists can now spray a variety of different mediums without compromise.

Iwata Studio Series products are built with Iwata best-quality assurances and specifically engineered for use by creative people. It has never been easier to start with Iwata since all Studio Series Compressors are sold complete with air hoses and an adapter to fit any airbrush.

Ninia Jet Item #IS-35

Compact Reliability: The Ninja let compressor proves ideal for the occasional and professional artist doing low PSI airbrush applications. It's compact and reliable.

- Zero-maintenance, oil-less piston air compressor
- Working pressure from 1 PSI to 18 PSI
- Adjustable pressure regulator
- Coiled airhose fits Iwata airbrushes
- On/off switch
- Size: 6.5 x 6.25 x 3.25 in. (16.5 x 15.9 x 8.3 cm)

Technical Specifications

Hp: 1/12 Hp CFM: 0.25-.40 CFM@open flow Voltage: 110V/60hz PSI: 1-18 PSI max. pressure Shipping Weight: 5.9 Pounds



*Airbrush not included

Silver Jet Item #IS-50

Compact Reliability: The Silver Jet compressor proves ideal for the occasional and professional artist doing low PSI airbrush applications. It's compact, reliable and quiet.

- Zero-maintenance, oil-less piston air compressor
- Working pressure from 1 PSI to 18 PSI • Includes the Iwata Pistol-Grip Filter
- Special cord wrap for easy storage
- Air-pressure gauge on unit
- Coiled airhose fits Iwata airbrushes
- On/off switch
- Size: 6 x 6 x 6 in. (15.4 x 15.4 x 15.4 cm)

Technical Specifications

Hp: 1/10 Hp CFM: 0.33 CFM@open flow Voltage: 110V/60hz PSI: 1-18 PSI max, pressure Shipping Weight: 6.3 Pounds



Sprint Jet Item #IS-800

Instantly Powerful: The Sprint Jet compressor proves ideal for the occasional and professional artist doing general airbrush applications. It's powerful, compact, reliable and quiet.

- Zero-maintenance, oil-less piston air compressor
- Moisture filter also prevents pulsation
- Mounted air-pressure gauge
- Bleed valve airflow adjustment to lower air pressure
- Working pressure from 1 psi to 35 psi
- High-strength polyurethane hose fits Iwata airbrushes
- On/off switch
- Size: 10 x 7 x 6 in. (25 x 18 x 16 cm)
- Sprint Jet Power

Technical Specifications Hp: 1/8 Hp

CFM: 0.64 CFM@open flow Voltage: 110V/60hz PSI: 1-35 PSI max. pressure Shipping Weight: 8 Pounds



Smart Jet Item #IS-850

Intelligent Power: Featuring Iwata's Smart Technology, the Smart Jet compressor is perfect for the occasional and professional artist doing general airbrush applications. It's powerful, compact, reliable and quiet.

- Zero-maintenance, oil-less piston air compressor
- Extra hose for enhanced moisture separation
- Moisture filter also prevents pulsation
- Mounted air pressure gauge
- Bleed valve airflow adjustment to lower air pressure
- High-strength polyurethane hose fits Iwata airbrushes
- On/off switch
- Built-in airbrush holder
- Size: 10 x 7 x 6 in. (25 x 18 x 16 cm)
- Smart Jet Technology

Technical Specifications

Hp: 1/8 Hp CFM: 0.64 CFM@open flow Voltage: 110V/60hz PSI: 1-35 PSI max. pressure Shipping Weight: 8 Pounds









Smart Jet Technology

- Compressor shuts itsel off automatically when not in use
- Less heat-related moisture build-up Produces full-capacity air
- on demand
- Reduces running time
- Less motor wear means longer compressor life
- Inherently quieter in any environment



Sprint Jet Power

- Zero-maintenance, oil-less piston compressor
- Powerful 1/8-hp motor



2x Sprint Jet Power

- Zero-maintenance, oil-less DUAL piston compressor
- Powerful 1/6-hp motor



2x Power Jet Speed Runs at twice the RPMs of the Power Jet

For more information visit iwata-medea.com For more information visit iwata-medea.com

Smart Jet Pro Item #IS-875

Intelligent Power: Featuring Iwata's Smart Technology, the Smart Jet Pro compressor is perfect for the occasional and professional artist doing general airbrush applications. It's powerful, compact, reliable and quiet.

Features

- Zero-maintenance, oil-less piston air compressor
- Case-mounted air regulator / moisture-filter
- Air regulator for precise air-pressure adjustment
- Strong protective outer case
- High-strength polyurethane hose fits Iwata airbrushes
- On/off switch
- Built-in airbrush holder
- Size: 10 x 7 x 6 in. (25 x 18 x 16 cm)
- Smart Jet Technology

Technical Specifications Hp: 1/8 Hp

CFM: 0.64 CFM@open flow Voltage: 110V/60hz PSI: 1-35 PSI max. pressure Shipping Weight: 14 Pounds







Power Jet Pro Item #15-975

Remarkable Power: Featuring the same powerful twin-pump as the Power Jet, the Power Jet Pro compressor is equipped with dual-air pressure regulators for precise adjustment of airflow to two individual workstations. Built with Iwata's Smart Technology and a 2 liter tank reservoir, the Power Jet Pro is compact in size but delivers all the power necessary for use with the high paint-flow Iwata Eclipse airbrush and Eclipse G6 pistol-grip airbrush-gun. Reasonably priced, the Power Jet Pro compressor is the most versatile and feature rich compressor in the Iwata Studio Series line.

Feature

- Zero-maintenance, oil-less DUAL piston air compressor
- 2-liter air storage tank, for spraying at higher air pressures and maximum moisture separation
- Zero pulsation at all air pressures
- DUAL Adjustable pressure regulators / moisture-filter
- DUAL Adjustable pressure regular
 DUAL Quick disconnect ports
- DUAL Built-in airbrush holders
- Strong protective outer case
- Size: 13 x 9 x 7 in. (33 x 23 x 18 cm)
- Smart Jet Technology and 2X Sprint Jet Power

Technical Specifications

Hp: 1/6 Hp CFM: 1.2 CFM@open flow Voltage: 110V/60hz PSI: 1-60 PSI max. pressure Shipping Weight: 26.5 Pounds







Power Jet Lite Item #IS-925

Remarkable Power: The Power Jet Lite compressor delivers twice the Sprint Power in a compact and portable design. Built with Iwata's Smart Technology, it automatically shuts off the compressor when not in use. Economically priced, the Power Jet Lite doesn't have a tank reservoir, yet delivers all the power necessary for use with the high paint-flow Iwata Eclipse and Eclipse G6 Pistol Grip airbrush.

Features

- Zero-maintenance, oil-less DUAL piston air compressor
- Case-mounted air regulator / moisture-filter
- Air regulator for precise air-pressure adjustment
- Strong protective outer case
- High-strength polyurethane hose fits lwata airbrushes
- On/off switch
- Built-in airbrush holder
- Size: 10.5 x 12 x 6 in. (26.5 x 31 x 15.5 cm)
- Smart Jet Technology and 2X Sprint Jet Power

Technical Specifications

Hp: 1/6 Hp CFM: 1.2 CFM@open flow Voltage: 110V/60hz PSI: 1-60 PSI max. pressure Shipping Weight: 17.5 Pounds







Power Jet Item #IS-900

Remarkable Power: The Power Jet compressor delivers twice the Sprint Power and Smart Technology. Engineered with a large capacity air storage tank, it's an excellent compressor for the occasional or professional airbrush user doing general or extended airbrush applications at low or higher air pressures. The Power Jet has all the features of a high-end professional compressor, yet is surprisingly affordable.

eatures

- Zero-maintenance, oil-less DUAL piston air compressor
- 3.5 liter air storage tank, for spraying at higher pressures and maximum moisture separation
- Zero pulsation at all air pressures
- Case-mounted air regulator / moisture-filter
- Air regulator for precise air-pressure adjustment
- Strong protective outer case
- High-strength braided nylon covered hose fits all lwata airbrushes
- On/off switch
- Size: 16 x 13 x 7 in. (41 x 33 x 18 cm)
- Smart Jet Technology and 2X Sprint Jet Power

Technical Specifications

Hp: 1/6 Hp
Tank Size: 3.5-liter (0.9 Gallons)
CFM: 1.2 CFM@open flow
Voltage: 110V/60hz
PSI: 1-60 PSI max. pressure
Shipping Weight: 28 Pounds







27.

For more information visit iwata-medea.com

For more information visit iwata-medea.com

Maxx Jet Item #IS-1000

Maximum Speed: The Maxx let compressor delivers twice the RPMs of the Power let in a portable design. Now you can power lwata's Eclipse G3, G5 and G6 (plus light use with the RG-3) and take your art on the road.

- Zero-maintenance, oil-less two pole motor air compressor
- Case-mounted air regulator / moisture-filter
- Dual manifold air regulator with airbrush and spray gun holders
- 2.5 liter air storage tank and internal cooling fan
- Strong, protective travel case with wheels and retractable handle
- Gear storage galore
- Two braided air hoses for an airbrush and a spray gun
- On/off switch
- Size: 23 x 13 x 14 in. (58.4 x 33 x 35.6 cm)
- 2X Power Jet Speed Twice the RPMs of the Power Jet

Technical Specifications

Hp: 1/6 Hp CFM: 1.31 CFM@open flow Voltage: 110V/60hz PSI: 1-60 PSI max. pressure Shipping Weight: 40 Pounds Unpacked Weight: 33 Pounds



iwata studio series





Secure Latch for **Motor Access**

Front Leas

for Stability



Maxx Jet Expansion Tray Item #IS TRAY

Sold separately, the Maxx Jet Expansion Tray fits onto the Maxx Jet Compressor giving you another level of storage for more of your airbrush accessories.

Removable Drawer



Convenient Airbrush, Spray Gun

and Regulator Holders



Air Intake Filter



Air Regulator Output with On/Off Switch and **Detachable Power Cord (10ft)**



Two Pole Motor

Tank Pressure Gauge and Internal Cooling Fan

iwata studio series

BULAR COMPRESSORS

Tubular Air Tank is a Carry Handle

SMART JET PLUS TUBULAR COMPRESSOR Item #IS 875HT


- · Compressor shuts itself off automatically when not in use
- · Zero-maintenance, oil-less piston air compressor
- · Built-in airbrush holder
- · Air Regulator and Gauge for precise air pressure adjustment
- · Air tank (0.45 liter) inside the handle
- · High-strength braided nylon covered hose fits all Iwata airbrushes
- · On/off switch

Works Great With:

- Eclipse BCS (40 psi)
- Kustom TH (40 psi fan/round cap)
- RG-3 (40 psi round cap)
 Eclipse G3, G5 and G6 (42-44 psi)

Technical Specifications

Hp: 1/6 Hp CFM: .81 CFM@open flow Tank Size: 0.45 liter Voltage: 110V/60hz PSI: 1-60 PSI max. pressure Shipping Weight: 13 Pounds







POWER JET PLUS TUBULAR COMPRESSOR Item #IS 925HT

- · Compressor shuts itself off automatically when not in use
- · Zero-maintenance, oil-less piston air compressor
- · B<mark>uilt-in spray gun holder</mark>
- · Air Regulator and Gauge for precise air pressure adjustment
- · Air tank (0.5 liter) inside the handle
- · High-strength braided nylon covered hose fits all Iwata airbrushes
- · Two built-in cooling fans
- · Smart Technology and 2x Sprint Jet Power
- · On/off switch

Works Great With: • Eclipse BCS (50 psi)

- Kustom TH (50 psi fan/round cap)
- RG-3 (40 psi round cap / 20 psi fan cap)
- Eclipse G3, G5 and G6 (42-44 psi)
- LPH 80 (30 psi)
- W-101 (18 psi)

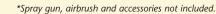
Technical Specifications

Hp: 1/4 Hp CFM: 1.4 CFM@open flow Tank Size: 0.5 liter Voltage: 110V/60hz PSI: 1-60 PSI max. pressure Shipping Weight: 17 Pounds













Airbrush Accessories

All the extras you need to make your creative work look exceptional



AIR-PORU **AIRBRUSH WORK STATION**

BY KARAJEN CORP.

The AIR-PORT™ AIRBRUSH WORK STATION provides a simple and convenient way to keep you organized. Easily mount your AIR-PORT™ with its sturdy mounting magnets anywhere you work or bolt it to a desired location for permanent mounting. Made of solid 18-gauge steel construction with a powder-coated finish, the AIR-PORT™ holds three airbrushes and all your airbrushing supplies, so you can keep focused on your work.

Size: 9 x 5 x 2.5 in Weight: 4 Pounds

PN: KJ 200



BY KARAJEN CORP.

The AIR-PORT HANGER™ will hang most styles of airbrushes. Its adjustable hanging positions accommodate for the most varying types of airbrush shapes and feed types. The AIR-PORT HANGER™ is constructed of solid 18-gauge steel for long-lasting durability. It will attach securely to most metal surfaces by its powerful mounting magnet, or it can be bolted permanently to any work area.

PN: KJ 100



ADJUSTABLE SLIDING ARMS ACCOMMODATE VARIOUS AIRBRUSH STYLES



THESE KARAJEN PRODUCTS ARE AVAILABLE EXCLUSIVELY THROUGH IWATA-MEDEA. AIRBRUSH AND ACCESSORIES NOT INCLUDED.

Pistol-Grip Filter

Attaching directly onto the airbrush, the Iwata-Medea Pistol-Grip Filter is the final defense to deliver clean, dry air to your airbrush. Miniature in size, the super-fine, 5-micron filter element performs like a full-size filter separator.

The clear filter bowl allows a visual inspection of built-up moisture and is evacuated through a spring-loaded release valve - without taking the filter off the airbrush.

Comfortable in the hand, the Pistol-Grip Filter acts as a handle on the airbrush to relieve muscle tension.

PN: F A450



External MAC Valve Infinite control of airflow at the airbrush

- Spray a coarse stippling effect to full atomization with a quick turn
- For fine line or detail work, adjust to create optimum airflow for maximum control of paint output
- Fully open the External MAC Valve and quickly clean the airbrush during color changes or for wide background spraying

Fits all Iwata airbrushes

PN: K 250



Custom Grip Handle

for better airbrush control

Fits These Iwata Airbrushes:

- Kustom TH
- Kustom TR
- Revolution TR1
- Revolution TR2

PN: K 200



Invented and Patented by Gentry Riley

The Triple-Action Handle Fits These Iwata Airbrushes:

- Hi-Line Series
- HP-C and HP-BC
- HP-C Plus and HP-BC Plus
- Eclipse CS, BCS and BS
- Revolution BCR and CR
- Kustom CH and CS

One (1) Set with Five (5) Colored Handles PN: K 155

One (1) Set with One (1) Silver Handle PN: K 150





Quick Needle Release



Quick Flush



Pre-Set Handle



Needle Cap Holder

PN: A 480 4



PN: A 470 2

PN: A 470 1



- Offset connector allows larger diameter bottles to affix easily to your airbrush
- Raised air intake creates a splash-proof opening
- Durable, one-piece, easy-to-clean cap and a leak-proof seal

PN: A 480 3



Adapter Caps Available Separately: A 490 20 — 20-mm Adapter Cap • A 490 24 — 24-mm Adapter Cap • A 490 38 — 38-mm Adapter Cap All Iwata Big Mouth Airbrush Bottle Caps will fit most popular brands of paint.



High Strength Translucent Jar and Cylinder Bottle Sets

- Most complete bottle assortment available anywhere
- Sets are designed for all types of mediums — both solvent- and water-based paints
- Cylinder bottles are ideal for designing compact multiple-gun systems since they will fit closer together than the jar-shaped bottles

Available with No-Rust or Fast-Blast Caps



Crystal Clear Jars and Cylinder Bottle Sets

• Designed for water-based paint, these bottles reveal the actual color in the bottle

Available with No-Rust or Fast-Blast Caps



Side-Feed Bottles, Siphonand Gravity-Feed Cups

- Add versatility to any side-feed Iwata airbrush with these bottles and cups
- Fits models HP-SB Plus, CM-SB, **Eclipse-SBS**



Cobra Coil Air hoses

- Unique in its design because it recoils out of the way when not in use
- Made of strong polyurethane for use with all Iwata airbrushes and most other airbrush brands
- Available in 6' and 10' lengths



No-Rust Caps

- No-rust plastic caps are solvent-proof
- No gasket means no deterioration and less parts for fewer hassles
- Available in sizes 20-mm, 24-mm and 38-mm



Straight Shot Air hoses

- Made of polyurethane, which is 1/3 the weight of the braided airhose
- Available in 6' and 10' lengths
- For use with all Iwata airbrushes and most other airbrush brands



Fast-Blast

to airbrush

- Straight, one-piece paint-passage tube ensures easy cleaning and is leak-proof
- All plastic construction means no rust and that it's solvent-proof
- No gasket guarantees against deterioration
- Friction-fit joint securely holds bottle



Nylon-Covered Braided Air hoses

- 10' long
- Available for all Iwata airbrushes and RG-3 and W-101 spray guns



Medea Super Lube

- Natural and non-toxic
- Can be used on all moving parts of an airbrush
- Use on the main lever, needle packing and valve-piston packing to keep them moving smoothly
- Apply in the needle cap and along the needle to enhance paint flow and prevent tip drying
- A must for any airbrush user



For more information visit iwata-medea.com

Iwata Table-Top Cleaning Station

- No overspray while cleaning your airbrush
- Easy-to-clean container
- Convenient and portable



Airbrush Holders

- Made of high-impact-resistant plastic and nickel-plated brass
- Securely holds two of any make or model airbrush
- Attach to tabletop, easel, workstation and virtually anywhere
- filters and regulators as well



PN: A 480 2



Pre-Set Adjustable Handles

- Great for adjusting to the perfect working spray width
- Limit the amount of needle travel, allowing for greater control of the airbrush
- Ideal for students getting started or for professionals where the finest control of spray is needed
- Adjustment screw is finely threaded, allowing for precise fine tuned control
- Handles available for all Iwata airbrushes, except the Revolution SAR

• Can replace the needle cap on most

• Shorter length allows for finer detail

work while still protecting the needle

Decreases paint build-up on the

needle and in the nozzle cap,



Multiple-Valve Assemblies Two and 3-way valve assemblies are

- Two and 3-way valve assemblies are ideal for splitting air from a single air source into multiple gun setups
- Valves are leak-proof
- Can be purchased separately for custom set-ups



1/4" Threaded Fittings

 Male and female threaded fittings are used for connecting air hoses, regulators and multiple valve assemblies to air source



1/4" Threaded Quick Disconnect

 Quick Disconnect fittings and adaptors are used for convenient disconnecting of air hoses from air source



Moisture Filters and Regulators

Crown Caps

Iwata airbrushes

eliminating spitting

- Essential for optimizing the performance of both the compressor and the airbrush
- Attach either directly to the air source or can be placed inline between two air hoses
- A high-quality 5-micron filter is used to remove any potential moisture particles
- Comes with PTFE Tape and male/ female or male/male adaptors



Airhose Adaptors

Quick Disconnect

• For sealing threads on all

threaded fittings

PTFE Tape

 Versatile airhose adaptors allow conversion of most other manufacturers' airbrush hoses to be used with Iwata airbrushes



Air Blast Canned Air

- Ozone-safe, ultra-pure and non-toxic
- Nonflammable and odor-free



• Screw onto

- Screw onto each Iwata airbrush and are used in conjunction with the quick disconnect set on the airhose
- Allows for the convenient use of multiple Iwata airbrushes with one airhose



Medea Airbrush Cleaner


- A mild, general-purpose cleaner, great for cleaning any airbrush or any artist tools where acrylics, watercolors, gouache, inks or dyes are used
- Works well on all models of airbrushes, synthetic and natural-haired paint brushes, and is excellent for use in the ultrasonic cleaning of technical pens
- Environmentally safe and ready to use
- Available in 4 oz., 8 oz., 16 oz. and 32 oz. sizes



Quick Disconnect Sets

- Allow versatile use of multiple airbrushes with one air source and hose
- Completely shuts off airflow when disconnected
- Screws onto all Iwata air hoses and airbrushes
- With its quick-release action, changing airbrushes is fast and easy
- Rated for air pressures up to 120 psi

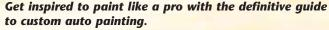
Instructional books and how-to videos that teach you the expert strategies and secret tips to make your creative works look exceptional.





by
Pamela Shanteau
PN: VT 050

- Foreword by Craig Fraser
- 160 pages includes glossy photos and examples of work
- A must-have for anyone interested in custom painting
- Hardbound cover



Whether you're just starting or you've been painting like a pro for years, there's something to be learned on every page of this detailed, step-by-step book that was written by an artist who has survived and thrived in the business for over 30 years.

Full-color professional photographs of the essential tools of the trade along with inspiring masterworks, glossary and troubleshooting guide are included. The assorted tips and words of wisdom sprinkled throughout provide the pointers to not only boost your reputation, but to also save you time and money at every step.

You'll discover how to paint an intricate coyote skull on a muscular motorcycle, a tricky Ace of Spades Skeleton and a Tiger Bike that comes alive on the pavement. The book concludes by brilliantly showing how the artist created her impressive Draco Dragon from start to finish in all 154 steps so you won't be left guessing how anything was done.



Available where Iwata, Medea and Artool products are sold!



The ULTIMATE AIRBRUSH HANDBOOK

by Pamela Shanteau

The Ultimate Airbrush Handbook covers every imaginable airbrush application and presents basic information on equipment and mediums, airbrush operation, essential exercises, studio setup and how to develop original source material — all in an easy-to-understand style and format accessible even to beginners. Also featured are special demonstrations by such airbrush luminaries as A.D. Cook, Sheri Hoeger, Kirk "The Dashing Duffer" Lybecker, Andrea Mistretta, Mark Rush and Richard Sturdevant. Experienced airbrushers who have — or who want to start — their own businesses will appreciate the wealth of tips, tricks and techniques that are revealed throughout.

PN: VT 040

Besic Airbrush Teahnques A Complete Course

With Robert Paschal

Learn from Robert Paschal the fundamentals of airbrushing in a foolproof, easy and straightforward method.

Robert covers these concepts and more:

- Introduction to different types of airbrushes and air sources
- How to clean your airbrush guickly and easily
- Exercises to gain airbrush control
- How to use FrisketFilm
- Creating 3 dimensions with shading

PN: VT 070





Basic Airbrush Techniques Exercise Kit

All together in one kit are the necessary materials needed to complete the exercises in Robert Paschal's book, Basic Airbrush Techniques (sold separately).

Included in the Exercise Kit:

- Com-Art Airbrush Paints, 1 oz. Black and 1 oz. Red
- 1 oz. Bottle of Medea Airbrush Cleaner
- 8 Sheets of Artool FrisketFilm
- Iwata Art Knife For Cutting FrisketFilm
- 5 Double-Sided, Pre-Printed Exercise Sheets

PN: VT 075





Helmet Cheap Tricks & Special Effects with Craig Fraser Approx Run Time: 58 min - VHS ONLY PN: VT 400

"Kar-kustom" sensation Craig Fraser takes you step-by-step through the painting of two hot-selling helmet designs using freehand, masking and loose-shield techniques.

Automotive Airbrush Cheap Tricks & Effects with Craig Fraser Approx Run Time: 115 min - VHS ONLY PN: VT 600

Automotive master Craig Fraser teaches all the top pro tricks to help you get your project done quicker, easier and more efficiently.

More Automotive Cheap Tricks & Special Effects with Craig Fraser Approx Run Time: 83 min - VHS ONLY PN: VT 500

The hot sequel to Craig Fraser's original Automotive Cheap Tricks & Special Effects, this is the companion video to his hugely successful book of the same title. Craig demonstrates four top-selling designs in a clearly presented step-by-step format.

Mastering Skull Master with Craig Fraser Approx Run Time: 57 min - VHS ONLY PN: VT 700

Craig Fraser shares his top pro tricks using his Artool SkullMaster Freehand Template Series.

This video instruction reveals how to unlock Skull Master's full range for rendering professional and complex-looking designs.

Airbrush Concepts DVD by Craig Fraser

Approx Run Time: 30 min - DVD ONLY PN: VT 1000

Get started with a basic understanding of airbrushes, compressors and related accessories and learn the basics of airbrush operation and maintenance. This DVD will get you ready for doing custom paint work.

Radical Helmet Graphix DVD by Craig Fraser Approx Run Time: 90 min - DVD ONLY PN: VT 1100

Craig Fraser demonstrates his trick graphics used in Kustom helmet painting. From masking techniques to stencils and freehand airbrushing, Craig incorporates these all into a seamless design. A must for all kustom beginning or advanced painters.

Introduction to Airbrushing "Flames" with Pamela Shanteau Approx Run Time: 120 min - PN: VT 010 VHS // VT 010 DVD

Learn how to make flames step-by-step from master airbrusher, Pamela Shanteau. Pamela shows you the equipment you need and how to use it. Correct uses of tape and masking are explained in detail.


Automotive Mural and Masking Techniques with Pamela Shanteau Approx Run Time: 106 min - PN: VT 020 VHS // VT 020 DVD

This video explains Pamela Shanteau's masking methods, paint surface preparation and materials for painting on automobiles, along with freehand techniques for professional looking results.

Motorcycle Gas Tank Airbrushing with Pamela Shanteau Approx Run Time: 120 min - PN: VT 030 VHS // VT 030 DVD

Pamela Shanteau covers step-by-step, all aspects needed to design and paint motorcycle gas tanks. The artist reveals the contents of her "toolbox" as she paints an image of a Native American on a motorcycle gas tank.





Airbrush From Scratch with Raphael Schnepf DVD Approx Run Time: 60 min - DVD ONLY PN: VT 1500

This is a must-see video for beginning airbrush enthusiasts. Airbrush instructor Raphael Schnepf teaches beginners the art of airbrushing using proven methods and techniques, instructing the viewer how to avoid common problems and mistakes.

Airbrush Glass Painting with Raphael Schnepf Approx Run Time: 63 min - PN: VT 800 VHS // VT 800 DVD

Raphael Schnepf presents step-by-step instructions to guide you through airbrush painting sand carved glass. Learn the ins and outs of design transfer, masking, sand carving, airbrush painting and backing techniques.

Other titles available:

Basic Airbrush Techniques with Dave Malone — VHS ONLY PN: VT 100

Intermediate Airbrush Techniques with Dave Malone — VHS ONLY PN: VT 200

For more information visit iwata-medea.com

For more information visit iwata-medea.com

Iwata Airbrush Sets



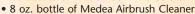
iwata

iwata

Item #IW 100

Set Includes:

- Iwata Studio Series Sprint Jet Compressor
- Iwata Eclipse BS Airbrush
- Airbrush From Scratch DVD
- Pistol-Grip Filter
- Artool Freehand Template (FH-1)
- 10 bottles of Medea Com-Art Colors





Item #IW 200

Set Includes:

- Iwata Studio Series Smart Jet Compressor
- Iwata Eclipse CS Airbrush
- Airbrush From Scratch DVD
- Pistol-Grip Filter

Item #IW 180

Set Includes:

- 10 bottles of Medea Com-Art Colors



Item #IW 300

Set Includes:

- Iwata Studio Series Smart Jet Compressor
- Iwata HP-C Plus Airbrush
- 8 oz. bottle of Medea Airbrush Cleaner
- Watercolor Sampler Set
- Watercolor brushes
- Ampersand clayboard
- Watercolor paper
- 6 well mixing palette







For more information visit iwata-medea.com

• Triple-Action Handle • 10 Bottle Adapter Caps • 10 Bottles of Medea Com-Art Colors • 10 bottles of Medea Com-Art Colors • 8 oz. bottle of Medea Airbrush Cleaner

• The Freehand Airbrush Template Instruction DVD by Bob Soroka

• Artool Freehand Airbrush Template (FH-6 SP)

• Iwata Studio Series Smart Jet Compressor

• Iwata Eclipse BCS Airbrush





Item #IW 125

Set Includes:

- Iwata Studio Series Ninja Jet Compressor
- NEO for Iwata CN Gravity-Feed Dual-Action Airbrush
- Table-Top Cleaning Station
- Basic Airbrush Techniques: A Complete Course by Robert Paschal
- Basic Airbrush Techniques Exercise Kit



Item #IW 126

Set Includes:

- Iwata Studio Series Ninja Jet Compressor
- NEO for Iwata BCN Siphon-Feed Dual-Action Airbrush
- Table-Top Cleaning Station
- Basic Airbrush Techniques: A Complete Course by Robert Paschal
- Basic Airbrush Techniques Exercise Kit







Iwata All-Purpose Modeler's Kit

iwata **Hobby Set** Iwata Detail Modeler's Kit

Item #R 4600 Set Includes:

• Iwata Revolution CR airbrush • 14 oz. can of Air Blast

- 6 ft. airhose
- Air regulator
- 4 oz. Medea Airbrush Cleaner
- Durable Carrying Case



Item #R 2100

- Iwata Revolution BCR airbrush with 2 oz. cylinder
- 14 oz. can of Air Blast
- 6 ft. airhose
- Air regulator
- 4 oz. Medea Airbrush Cleaner
- Durable Carrying Case





Hobby Set Iwata Starter Modeler's Kit

Item #R 1100

Set Includes:

- Iwata Revolution SAR airbrush with 2 oz. cylinder
- 14 oz. can of Air•Blast
- 6 ft. airhose
- Air regulator • 4 oz. Medea Airbrush Cleaner
- Durable Carrying Case

Only from Iwata. these **Airbrush Kits** will have you learning on the best equipment in the industry.

Each kit includes an assortment of materials that will have you airbrushing fast and producing impressive results.

Check out iwata-medea.com for new sets.

								S				"	"	SI	SI				S															
Standard	4					ي ر		ᆵ	=	1 = 1	= •	를 ,	른 .			ss s	S	_ 88	BS raphi	ا دی ا				5	l ec	- AB I	I ec	I ec		2 .	- 1	2		
O Optional	K-CM	7 Y	K-CS	K-TR	CM-B	CM-SB	CM-C	СМ-С	нР-АН	HP-BH	HP-CH	HP-A P	H-B	HP-SB PI	HP-BC	HP-BCS	HP-BS	HP-SBS	HP-SBS Auto-Graph	HP-CS	و	က	LO	HP-BCF	HP-CR	HP-SAF	HP-AR	HP-BR	HP-TR	HP-TR2	HP-M1	HP-M2	BCN	z
	ᅶ	Ż Ż	: <u>'</u>	ᅶ	2	5	5	5	Ξ	Ξ	王	Ξ	Ξ _	= =	=	=	王	王	∓ ∂	포	99	63	G 5	王	=	王	王	王	王	王	포	Ξ	æ	S
Descriptions		Kus				Custom			_	li-Line				rmanc					Eclip									evoluti					NEO f	
	K 9000 K	100 K 92	00 K 930	00 K 9400	ICM 200	0 ICM 3000	ICM 4000	ICM 4500	H 1100	H 2100	H 4100	H 1001 H	2001 H	3001 H 40	01 H 500		ECL 2500	ECL 3500	ECL 3550	ECL 4500	ECL 9000	ECL 9100	ECL 9200	R 2000	R 4500	R 1000	R 1500	R 2500	R 5000	R 5500	R 1050	R 1060	N 2000	N 4500
Sets*					-											ECL 2001								R 2001										
6 Pack**																ECL 2006																		
		0.3			0.18		0.23	0.23		0.2	0.3			0.2 0.3		0.5	0.35	0.35	0.35	0.35	0.6	0.3	0.5	0.5	0.5	0.5	0.3	0.3	0.3	0.5	0.3	0.4	0.5	0.35
Optional Nozzle Sizes		0.2	0.5	0.5	0.23	0.23	0.18	0.18	0.3	0.3	0.2	0.3	0.3	0.3 0.2	2 0.2	0.35	0.5	0.5	0.5	0.5		0.5	0.3											
7	•				<u> </u>	•	•	•																										
Screw-In Nozzle			•	•	-				•	•	•	•	•	• •	•	•					•	•	•	•	•	•	•	•	•	•	•	-	•	•
Drop-In Self-Centering Nozzle			_													-	•	•	•	•														
Gravity-Feed Body Cavity 1/32 oz. (.9 ml)					1				•			•				-								_			•							
Gravity-Feed Cup 1/16 oz. (1.8 ml)					•					•			•			_	•											•			•			
Gravity-Feed Cup 1/3 oz. (9 ml)				_			•	•			•			•		_				•					•							•		•
, , ,	•		_													_																		
Gravity-Feed Cup 3/4 oz. (21 ml)		С	,	•																														
Gravity-Feed Side Cup 1/2 oz. (14 ml)						0								0				0	•										•	•				
Side-Feed Cup 1/8 oz. (3.8 ml)					-	•								0				•	0															
Side-Feed Cup 1/4 oz. (7 ml)						0										-		0	0															
Side-Feed Bottle 1 oz. (28 ml)					-	0								0	•	-		0	•										0	0				
Siphon-Feed Bottle 1 oz. (28 ml)															-											•								
Siphon-Feed Bottle 2 oz. (84 ml)					-				_		_					-																		
High Strength Jar 3 oz.					-											1					•													
Stainless-Steel Cup 4 oz. (110 ml) Stainless-Steel Cup 7 oz. (200 ml)					-						_					_					0	•	0	_										-
Aluminum Cup 8 oz. (225 ml)																_					0	•	•											
Siphon-Feed Bottle Sets															0	0					0	0		0		0						_		
Side-Feed Bottle Sets						0								0		l – –		0	0					\vdash					0	0			0	
Single-Action						+ -																				•					•	•	0	
<u> </u>	•	•		•	•	•	•	•	•	•		•	•	• •	•	•	•	•	•	•					•		•	•	•	•			•	•
Fixed Double-Action					ľ											─					•	•	•	<u> </u>										
Micro-Line to 3/4 in. (20-mm)					•	•																-	-											
	•						•	•								_																		
E Hairline to 3/4 in. (20-mm)	-							_	•	•		•	•	•													•							
Hairline to 1 in. (25-mm)											•			•	•													•	•		•			•
Hairline to 2 in. (50-mm)			•													•	•	•	•	•										•				
Fine-Line to 1-1/2 in. (38-mm)				•																				•	•	•						•	•	
1/8 in. to 2-1/2 in. (3-mm to 63-mm) Round or Oval																					•	•	•											
	•	•		•	•	•	•	•	•	•	•	•	•	• •	•	•	•	•	•	•	•	•	•	•	•	•	•	•	•	•	•	•	•	•
Fan Pattern		•																			•	•	•											
Pre-Set Handle		•			•	•	•		0	0	0	0	0	0 C	0	0	0	0	0	0				0	0	0	0	0						
Pre-Set Cut-Away Handle	•	•	•	•				•	•	•	•	•		• •		0	0	0	0	0				0	0	0	0	0						
Single Cut-Away Handle									0	0	0	0	0	0 0	0	•	•	•	•	•				0	0	0	0	0						
Solid Ergonomic Handle									0	0	0	0	0	0 0	0	0	0	0	0	0				•	•	•	•	•						
Adjustable Main Lever Tension	•	• •	•		•	•	•	•	•	•	•	•	•	• •	•	•	•	•	•	•				•	•	•	•	•						
Micro Air Control (MAC) Valve	•	•)					•	•	•	•																							
Right- or Left-Hand Cup Position						•								•				•	•															
Replaceable PTFE Needle Packing	•	•	•	•	0	0	0	•	•	•	•	•	•	• •	•	•	•	•	•	•				•	•	•	•	•	•	•				
T ·	•	2	0	0	•	•	•	•	0	0	0	0	0	0 C	0	0	0	0	0	0				0	0	0	0	0	0	0				
Pre-Set Needle Adjustment																					•	•	•											
Air Pressure Adjustment				\perp																	•	•	•											
Fon Pottorn Adjustment																					•	•	•											
Fan Pattern Adjustment																																		$\overline{}$
Cartridge-Style Air Valve Set																					•	•	•											
· ·		•																			•	•	•											

	Standard Optional	RG-3	LPH-50	LPH-80	W-101	LPH-101	Super Nova base coat	Super Nova clear coat	W-400	LPH-400
	Descriptions Item Number	H 9100	LPH-50	LPH-80	H 9901	PH-101	ns H 9200	H 9250	H 9940	LPH-400
		0.6	0.6	0.6	1.0	1.4	1.3	1.4	1.4	1.4
	Nozzle Size	0.0	0.6	0.6	1.0	1.4	1.3	1.4	1.4	1.4
	Screw-In Nozzle			_				•		
	0.4-mm or 1.0-mm Nozzle/Air Cap/Needle Conversion	0	0	0						
Nozzle	Air Cap Conversion									0
ž	1.3-mm, 1.5-mm or 1.8-mm Nozzle Conversion				0					0
	1.0-mm, 1.2-mm, 1.3-mm, 1.5-mm 1.8-mm or 2.0-mm Nozzle Conversion					0				
	1.2-mm, 1.3-mm, 1.6-mm or 1.8-mm Nozzle Conversion								0	0
	Plastic Cup 2 oz. (70 ml)			0						
oir	Stainless-Steel Cup 4 oz. (130 ml)	•	•		0	0				
Reservoir	Stainless-Steel Cup 7 oz. (200 ml)	0	0		0	0				
Paint R	Aluminum Cup 5 oz. (150 ml)			•						
Ŗ	Aluminum Cup 8 oz. (250 ml)	0	0		•	•				
	Gravity-Feed Cup 21 oz. (600 ml)						•	•	•	•
Trigger	Fixed Double-Action	•	•	•	•	•	•	•	•	•
Ξ	1/8 in. to 2-1/2 in. (3-mm to 63-mm) Round or Oval	•	•							
	up to 4 in. (100-mm)			•	•					
ttern	up to 8 in. (200-mm)					•				
Ра	up to 12 in. (300-mm)						•	•	•	•
Spray	Round Pattern	0								
	Fan Pattern	•	•	•	•	•	•	•	•	•
		H								
	Stainless-Steel Paint Passage		•	•	•	•	•	•	•	•
	Replaceable PTFE Needle Packing			•	-	•	•		•	•
sə	Pre-Set Needle Adjustment	•	•	•	•	•	•	•	•	•
Feature	Air Pressure Adjustment		•	•	•	•	•	•	•	•
- F	Fan Pattern Adjustment		•	•	•	•	•	•	•	•
	Cartridge-Style Air Valve Set	•	•	•	•	•	•	•	•	•
	Round Pattern Air Cap	0								
	Fan Pattern Air Cap	•	•	•	•	•	•	•	•	•

imala mede

Kustom Lifestyle. Love it. Live it. Wear it.

The online store where you'll find our branded gear that the airbrush pros wear. Our growing line of products include shop shirts, bowling shirts, Hawaiian shirts, long-sleeve T-shirts and genuine Iwata-Medea/Artool staff shirts. Our killer swag is designed by famous artists like Craig Fraser, Steve Vandemon, Dennis Mathewson and many more to come.







back view

Bowling Shirt

Long Sleeve Shirt back view

Fraser-Vandemon back view **Shop Shirt**



Long Sleeve Tribal Shirt



Long Sleeve Shirt front close-up



back view

Staff Shirt



close-up

Hawaiian Shirt



SEMA 2011 Shop Shirt



T-Shirt by Vandemon and Fraser

http://store.iwataspeedshop.com

Iwata Airbrush Bottle Opener Key Chain

iwata

by **ANEST IWATA**







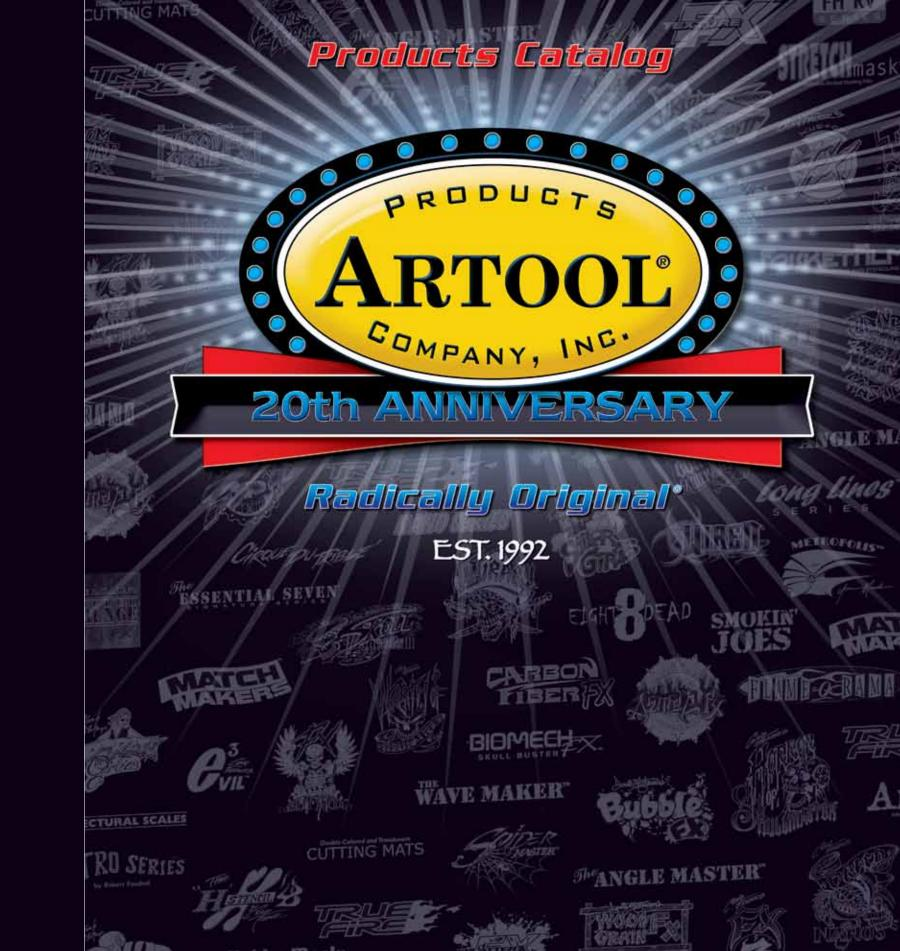






ANEST Iwata-Medea, Inc. - 1336 N. Mason St., Portland, OR 97217 tel 503-253-7308 - fax 503-253-0721 - info@iwata-medea.com

iwata-medea.com



MAKE WAREEL



WAVE MARKE

emplates in Airbrushi

The Artool® Freehand® Airbrush Templates are a real asset to anyone who uses an airbrush. Delineate shapes by matching the contours of the Freehand® Airbrush Templates with the subject matter. Simply rotate or flip-flop these templates to find the shape which works best for a hard-edge shape, or you can raise the template slightly to create a soft-edge contour. The Artool Freehand Airbrush Templates are SOLVENT PROOF and can be easily used with water-based and solvent-based paints.

EST. 1992

Artool Products Co., Inc. is proud to announce their 20th Anniversary

beginning with the invention of the Multirail in 1992!

"There are many people to thank for the successes of Artool during the past 20 years, starting with Yvonne Haley, Lady Rain (RIP) Productions, Zora Sweet Pinney (RIP), Gig Sirns, Karen Heidrick, Graphaids, Inc. & the Festa Family, Charles White III, Will Naemura, Cary & Laura Glass, Satoru Iwata, Mark Hebbler, Cindy Dockter, Frank & Dave Monnig, Cliff Steiglitz, Mickey & Laura Harris, Robert & Jeanne Paschal, Brooke Cedros, Tony Graham, Joanna Murphy, Kirk Lybecker, Dave Waite, the many dedicated marketing & sales personnel and everyone associated with ANEST Iwata-Medea, Inc. in Portland, Oregon USA.

I want to extend my sincere gratitude and appreciation to the talented artists I've been fortunate enough to work with over the years for their Artool Signature Series contributions, support and friendship: Eddie Young, Richard Montoya, Andrea Mistretta, Craig Fraser, Radu Vero (RIP), Edward Reed, Gary Padilla, Mark "The Shark" Rush, Michael Cacy, "Mr. J" Julian Braet, Deborah Mahan, Dennis Mathewson, Mike Lavallee, Dean Loucks, Steve Vandemon, Robert Paschal, Gerald Mendez, Bob Soroka, Chris Cruz, Ryan "Ryno" Templeton and Yvonne Mecialis.

A huge thanks to everyone using Artool Products over the past 20 years! Artool continues to be committed to designing and manufacturing the finest Radically Original art materials." — Gabe McCubbin, Founder, Owner & President

Seven essential tools for creating spontaneous, Freehand* airbrush effects. These SQLVENT PROOF Freehand* Airbrush Templates from Artool* can be easily bent or curved around irregular shaped surfaces (i.e. fenders, motorcycle tanks, helmets, etc.).

JUES







IT KU SERIES

by EDDIE YOUNG FH 1 - 6" x 8"



THE 360 SHIELD by RICHARD MONTOYA FH 3 - 5" x 13"



THE 45 SHIELD by RICHARD MONTOYA FH 4 - 5.5" x 12.5"



by ANDREA MISTRETTA FH 5 - 4.5" x 5.5"



by EDDIE YOUNG

FH 2 - 6" x 7.5"

SUPER SHIELD by ANDREA MISTRETTA FH 6 - 6.5" x 7.5"



THE BIG SHIELD by GABE MCCUBBIN FH 7 - 5.5" x 14.5"

THE WAVE MAKER

FH 8 5.5" x 11"

MATCH MAKERS

FH 11 8" x 9"

MARK "THE SHARK" RUSH

"The Freehand" Airbrash Templates are instrumental in the creation of my pin-up girls."



Four separate interlocking positive and negative shapes ideal for airbrushing hair, smoke, foliage and other unique effects.

The Wave Maker™ can be used for wave applications, plus many other

airbrushing techniques due to its unique shapes and contours.



The Angle Moster" is the ultimate airbrush shield for creating quick and clean angles without the use of a protractor or other time consuming procedures.



The Pharaoh™ and the Bird™ are everyday airbrush shields that are universal and capable to respond to any combination you may need.

MICHAEL CACY

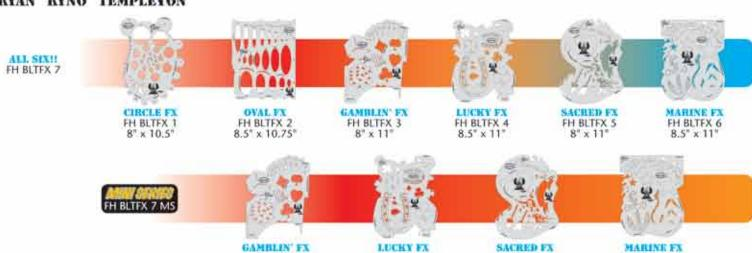


"When you are short on time to get your project out the door, you need additional accessories in your art-box arsenal like my Blasted FX" Artool" Freehand" Airbrush Templates. These kewl tools make short work of my tattoo-inspired designs and themes. Get the job done with professional results every time!

SPECIAL NOTE: Artool® Blasted FX''' Circle FX''' and Oval FX''' Templates are an art-box arsenal must! Perfect shapes and sizes of circles and ovals for nearly any large or small project."

— Ryan "Ryno" Templeton

by RYAN "RYNO" TEMPLETON



"I have been creating Carbon Fiber FX™ in my artwork since 2002 with awesome results!" — Chris Cruz

5" x 7"





7" x 9"

"Designed to introduce the beginning airbrusher to the many uses of Freehand" Airbrush Templates and consisting of seven template shapes, the Intro Series" comes attached by tiny tabs in one convenient sheet. " - Robert Paschal







5" x 7"

ROBERT PASCHAL

7" x 9"



Welcome to Craig Fraser's world of Artool® Freehand® Airbrush Templates. With skulls, flames and super sonic special effects, Craig's template designs will spark your creativity and rock your world!



ALL THREE!!! FH SK4

ALL FOUR!!!

FH SK9

FH SK15

"Tested for years on prisoners, the Skullmaster" Series consists of, what we consider to be, the three most important designs in the universe." — Craig Fraser







THE MULTIPLE FH SK1 7.5" x 10"

THE FRONTAL FH SK2 7" x 9.5"

THE SCREAMING FH SK3 6" x 8.75"

A whole new batch of debauchery. More unappealing epidermis challenged stencils geared towards promoting realthy airbrushing worldwide. Yes, Son of Skullmaster® has arrived." — Craig Fraser



FH SK10

8" x 10"





FH SK7

9" x 7.5"



NITE & DAY DEVIL OR ANGEL FH SK6 7" x 9"

'No, you're not hallucinating, it's not Dêjà vu, and you are not having a stroke, it is another seguel to the already sequeled, Skullmaster® Series. We've created another goulish batch of cut-up plastic for you to pluy with.' — Craig Fraser







FH SK11

8" x 10"





FH SK13

8" x 10"





7.5" x 9"





"Yet again, we can count on the Chemtox prisoner testing facility to crank out another set of polymer monstrosities for your cake decorating pleasure. For those who wanted the original Skulimaster® stencils resurrected" — Craig Fraser

BUCCANEER

FH SK12

8" x 10"

























8" x 10"



FH SK22



PROFILE FH SK23 10.5° x 8"



FH SK32 MS

FH SDSK 4MS

5" x 7"

FH SPFX 7 MS

"...because we are far from being done with skulls!! In Wrath of Skullmaster® the fantastic and weird skulls are back and they are fightin' mad!!!" — Craig Fraser



MR. POTATO BONZ 10" x 8"

MR. POTATO BONZ STUPH #1 FH SK27

MR. POTATO BONZ STUPH #2 FH SK28 10" x 8"

BURIAL GROUND

FH 5K30 FH 5K31



ALL SIX!!

FH SK32

"Even the SkullMaster" Series needed a bit of Steampunking!" — Craig Fraser



ALL THREE!

FH SDSK 4

Craig Fraser's tep-By-Step Steam Driven SkullMaster* Series INCLUDED!



STEAM SKULL

FH SDSK 1

10" x 8"

"Laser-cut polymers for that unique Nea-Victorian, retro-futuristic techno rendering." — Craig Fraser

FH SDSK 2 10" x 8"



FH 5DSK 3 10" x 8"



FH SPFX 7

ALL FOUR!!

FH SPFX2 5

FH PRY 7



Craig France's

JUNE FH SPFX 1 8° x 10"



MECHANIX

FH SPFX 2

8" x 10"

GAUGES FH SPFX 3 8" x 10"



SWITCHES FH SPFX 4 8" x 10"




KLOCKWORX GEAR DRIVES FH SPFX 5 FH SPFX 6 8" x 10" 8" x 10"



"Modern-day stencils created in the technical spirit of the Victorian Age." — Craig Fraser







KLOCKWERKS II

FH SPFX2 1

8" x 10"

8" x 10"



FH SPFX2 2

8" x 10"

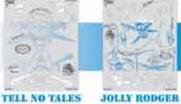
"Avaster dram of skullduggery I hath neer spied." (Pirates have bad diction.) In Piracy™ I wanted set out to create a series of stencils that covered every aspect of the buccaneer lifestyle." — Craig Fraser



THE LAB GRILLS FH SPFX2 3 FH SPFX2 4 8" x 10" 8" x 10"



ALL SIX!



FH PRY 2

O, CRBSED

FH PRY 3

8" x 10"

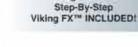
"Direct from the land of fire and ice... some new bits of plastic to help satisfy your inner Viking!" — Craig Fraser



FLYING DUTCHMAN PIECES OF EIGHT FH PRY 5 FH PRY 6



FH VKFX 5MS



Craig Fraser's

FH PRY 1





8" x 10°

8" x 10"

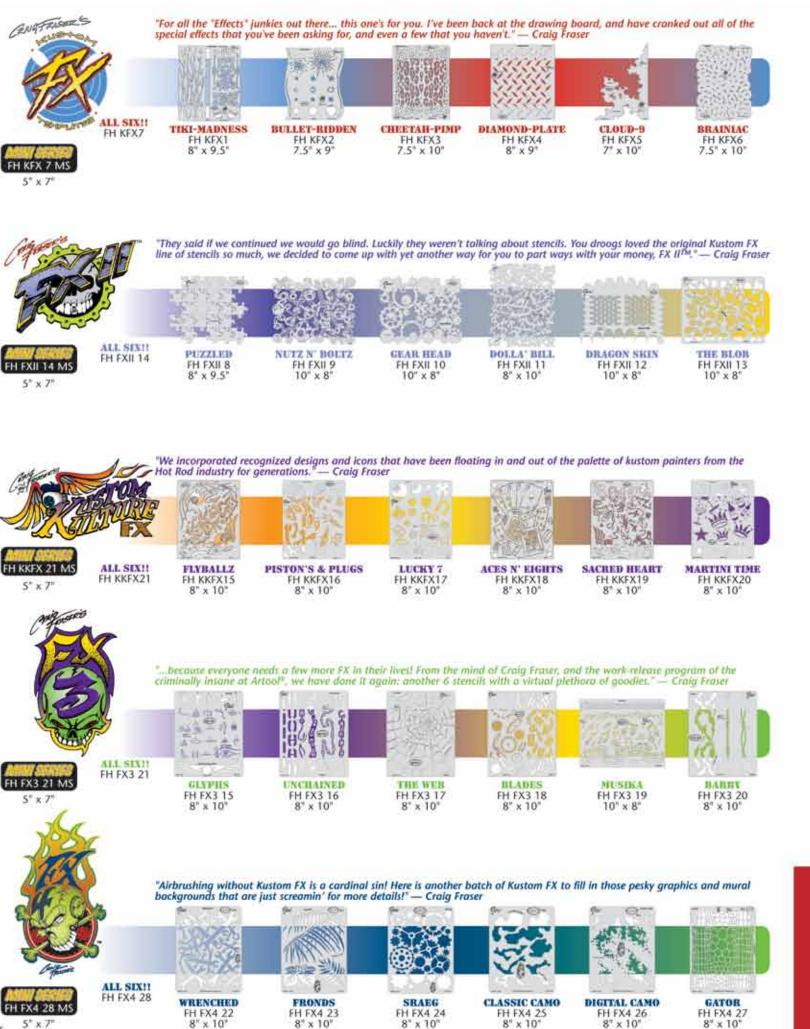


FH VKFX 3

DRAUGAR FH VKFX 4

8" x 10"








"Create realistic fire, smoke and basic shapes with my favorite Artool" Template: the "H" Stencil"!!" — Craig Fraser

Craig Fraser's Blue Fire Vette Step-By-Step INCLUDED





FH HS1

"Because it is difficult to make a stencil for claustrophobia, vertigo or speaking in public, I settled on Spiders!" — Craig Fraser



ALL THREE!! FH SM 4

SPIDERZ FH SM 1

ARACHNOPHOBIA FH SM 2

WIDOW-MAKER FH SM 3

"The Chemtox labs of Artool" have done it again! Not only have they cut up a bunch of plastic to look like flames, but they got me to design something without skulls! Flame-O-Rama® is proof-positive that mob mentality rules the airbrush industry." — Craig Fraser



FH FORZ 12 M

ALL FOUR!! FH FOR 5

FLAME-DANGO FH FOR 1

OU SCHOOL FH FOR 2

SLASH FH FOR 3 FUNKADELIK FH FOR 4

5.5" x 7.5" 5.5" × 7.5" 5.5° x 7.5° 5.5" x 7.5" "The nameless voices called for more flames and they got it. Flame-O-Rama 2th gives you even more flaming options!" — Craig Fraser



ALL SIX!! FH FOR 12

VAN FLAMIN FH FOR 6 8" x 10.5"

CLASSICO FH FOR 7 8" x 10.5"

FIREBALZ FH FOR 8 8" x 10.5"

FH PTR 2SP

FLAMGASM FH FOR 9 8" x 10.5"

GOTHIKA FH FOR 10 8° x 10.5°

SPOT FH FOR 11 8" x 10.5"

"The problem with today's airbrushers is not that they are painting way too many skulls, and weird effects; it's that they need to be painting more patriotic skulls and patriotic weird effects." - Craig Fraser





FH PTR 1SP



8" x 10"

8" x 10"



"Stencil the World: Because one size does not fit all! Three completely twisted skull designs, Evil 324 is the perfect embodiment of See No Evil, Hear No Evil, and Speak No Evil." - Craig Frazer



FH SK LTD

8" x 4.5"

EXTRA LARGE 15" x 7.5"

Craig Fraser's Limited Edition Skullmaster® Series Freehand® Airbrush Template Set From Artool®


The Artool Limited Edition Craig Fraser Skullmaster Set comes in a top grain, black leather-etched binder that is sequentially numbered (001-500) and includes every Artool* Skullmaster* Signature Series Template (up to 2006*) ever designed by Craig Fraser along with his LIMITED EDITION SKULLDUGGERY" TEMPLATE! FH 5K 25 *Excluding Wroth of Skullmaster and Steam Oriven-

5.5" x 3"

Available at your favorite Iwata-Medea/Artool dealer or online at http://store.iwataspeedshop.com









SPECIAL EFFECTS MASKING SPRAY

FOR AIRBRUSHING TEXTURE EFFECTS AND DRGANIC PATTERNS

FOR USE WITH SOLVENT-BASED PAINTS



TWO GRUNGE FXIS NOZZLES INCLUDED



FINE SPLATIM Nozzle Create finer texture effects using the FINE SPLATIM Grunge FXTM tip.



FAT SPLAT™ Nozzle Create larger texture effects using the FAT SPLAT™ Grunge FX™ tip.

"I designed these templates to help create my TRUE FIRE" effect. With an art knife, simply cut the tiny connecting tabs on each TRUE FIRE" template to reveal 18 positive/negative shapes and you are ready to go to work! BONUS! Included in the TRUE FIRE® is the Artool® Instructional TRUE FIRE® Template DVD by Mike Lavallee. In this video I share the tips and tricks on how to create your own realistic fiery effects!" - Mike Lavallee



INSTRUCTIONAL DVD BY MIKE LAVALLEE



DIABLO A, B AND C A: 18" x 10" B: 13.5" x 8" C: 10" x 6"



INFERNO A, B AND C A: 18" x 9" B: 16" x 7.5" C: 11" x 5.5"







INFERNO

WILD FIRE



"I've turned up the heat on TRUE FIRE" with 2ND DEGREE BURN"! I took the shapes I used most often from the first ARTOOL® TRUE FIRE® Set, and expanded on the hottest configurations. With 2ND DEGREE BURN" you can add some fiery new dimensions to your own inferno. With an art knife simply cut the tiny connecting tabs next to arrows on each TRUE FIRE 2º template to release the 21 positive/ negative shapes. Now you're ready to burn!" - Mike Lavallee

MIKE LAVALLEE





A: 16" x 10.5" B: 12" x 8" C: 9" x 5.5"



My inspiration for the Artool BioMech FX" Templates came from the 70's & 80's si-fi cinema with bio-mechanical backgrounds and alien creatures. My goal is to pass along some of the ideas I had while watching these outrageous films. Airbrushing bio-mechanical imagery is now a breeze with the Artool BioMech FX Freehand Airbrush Templates." Mike Lavallee



BONUS! ALSO INCLUDED: TECH SUPPORT

SOLD AS SET BMFX 1 Set contains 2 templates with multiple pieces plus Tech Support



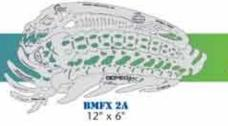
BMFX IA

BMFX 1B



BONUS! ALSO INCLUDED: TECH SUPPORT

SOLD AS SET BMFX 2 Set contains 2 templates with multiple pieces plus Tech Support








Only available with Skull Buster and Spinal Trap





8" x 6"



8" x 6.5" 8" x 6.75"

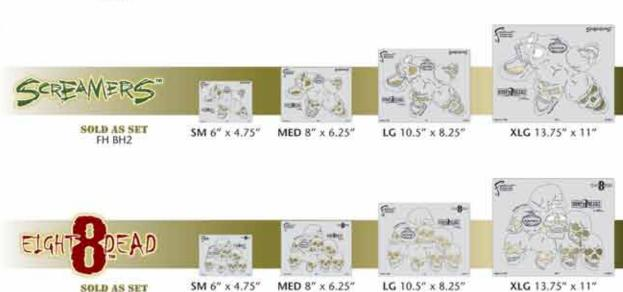
7.5° x 5"



"The Artool" BONEHEADZ" Freehand" Airbrush Templates make raising the dead a snap! No more grave robbin' and late-night diggin' to deal with for the fresh look of human skulls. I especially like using BONEHEADZ" for doing both sides of motorcycle tanks and helmets. Painting both skulls exactly the same on each side of a compound surface can be challenging — with BONEHEADZ" it's a breeze. To achieve this dynamic effect, simply flip the template over and you'll have the perfect mirror image which will cut your skull paintin' time in half!" — Mike Lavallee



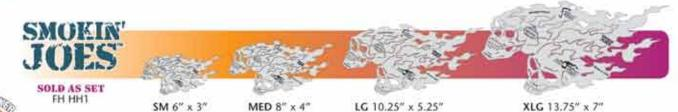


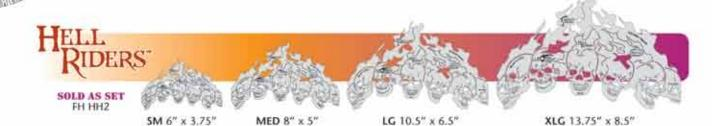




SOLD AS SET FH BH3

"I'm famous for painting my wicked skulls and killer True Fire" on everything that drives, files or floats. Now you can create your own wickedness with my Artool* HOTHEADZ" Freehand* Airbrush Templates. Use your HOTHEADZ" fire n' skulls templates an a variety of projects like: motorcycles, trucks, R/C cars, vehicles, guitars and more!" — Mike Lavallee





Signature Series Artool Logo by Gerald Mendez

Gerald Mendez

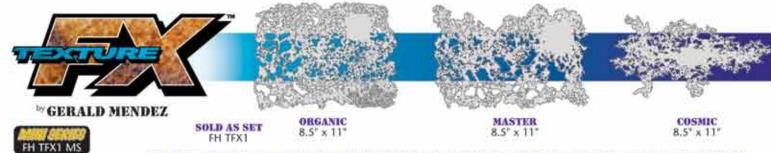
aerografika.com

Create uplimited textural possibilities: rocks, stone textures outler space scenes splashes an engless variety of backgrounds.

Create unlimited textural possibilities: rocks, stone textures, outer space scenes, splashes, an endless variety of backgrounds, textural graphics, detailed reptilian skin effects and so much more! Let your imagination soar!



"Create unlimited textural possibilities: rocks, stone textures, outer space scenes, splashes, an endless variety of backgrounds, textural graphics, detailed reptilian skin effects and so much more!" — Gerald Mendez




Artool* Texture FX™ Templates are produced using a SOLVENT-RESISTANT polymer coated paper. With proper care and without folding, Texture FX™ Templates will withstand years of repeated use.

"Create natural and dramatic effects in your artwork with the Splatter FX". Add endless splatters with awesome color transitions!!" — Gerald Mendez



GERALD MENDEZ FH SEX 1

5" x 7"



publications, he's traveling and instructing at kustom painting workshops. Dennis' love for tikis is shown here and shared with you in his latest creations from Artool.

Creating the realism of wood is a classic technique, that for decades, artists have attempted to replicate on nearly everything from faux-finished furniture to custom automotive painting. The Artool® Wood Grain FX'® Freehand® Airbrush Templates by Dennis Mathewson gives you every advantage that seasoned professional painters have trusted in for many years." — Dennis Mathewson

Dennis Mathewson's



by DENNIS MATHEWSON

Step-By-Step Wood Grain FX14 Demo INCLUDED!



SOLD AS SET FH WGFX 1

FH WGFX 1 (A) 15.5" x 8"



FH WGFX 1 (B) 11" x 5.5"

"The Artool" Bubble FX"" Freehand" Templates are true organic shapes created from authentic bubbles which you can use to create amazing underwater backgrounds or a myriad of other effects." - Dennis Mathewson



by DENNIS MATHEWSON



MINUTE ARTOOL

SOLD AS SET FH BFX 1




FH BFX 1 (A) 10" x 8"



FH BFX 1 (B) 10° x 8°



FH BFX 1 (C) 9" x 6.5"



FH BFX 1 (D)

FH BFX 1 (C) and (D) are produced using a SOLVENT-RESISTANT polymer coated paper. With proper care and without folding. Bubble FXTM Templates will withstand years of repeated use.



DENNIS MATHEWSON



FH TM 7



FH TM 4 8" x 10"



FH TM 1 8' x 10"



TOTEM THE FH TM 5 8" x 10"



KONA TIKE FH TM 2



TIRI TROUBLE FH TM 3 8" x 10"



ALOHA SPIRIT FH TM 6 8" x 10"



DENNIS MATHEWSON

What would paradise be without hula girls and flowers? Give your artwork a tropical twist, guaranteed to put you into the spirit of alohal" - Dennis Mathewson



TROPIC TRIBALS



HULA SPIRIT FH TM 9 8" x 10"



FH TM 10 8" x 10"

FH TM 14

FH TM14 MS

5" x 7"



FH TM 11 8" x 10"



FREAKIN' TIKES FH TM 12 8" x 10"



LEILANI FH TM 13 8" x 10"



"For centuries artistic images from the Far East have influenced fellow artists all over the world. I take great pride in sharing my travels to the East with the Kanji Master® Artool® Freehand® Airbrush Template Series." — Dennis Mathewson





KOI FH KM2 8" x 12"



FH KM3 9" x 12"

ALL SIXII FH KM7

FH KM7 MS

5" x 7"



KANJI MASKS FH KM4 FH KMS 9" x 12" 9" x 12"



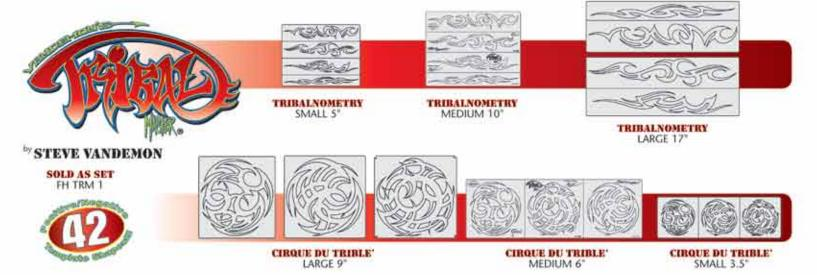
FH KM6 9" x 12"

12.



With Steve Vandemon's ARTOOL® TRIBAL MASTER® SERIES you will be able to easily capture the unique styles and intricate contours which Steve has perfected throughout his career.

"Since all of the TRIBALNOMETRY shapes are linear they can be either applied to long 'n straight(er) areas, OR you can curve them around bike tanks, fenders and/or other irregularly shaped surfaces for masking out various tribal styles and create tribal bands to infinity! CIRQUE DU TRIBLE™ shapes work perfectly for a myriad of background images. Whichever one of the TRIBLE' shapes you use, they are great for shading or for creating extremely intricate symmetrical themes. Hey, have a good time with your ARTOOL® TRIBAL MASTERS®...and try not to tie yourself up in knots! Have a blast!!!" — Steve Vandemon

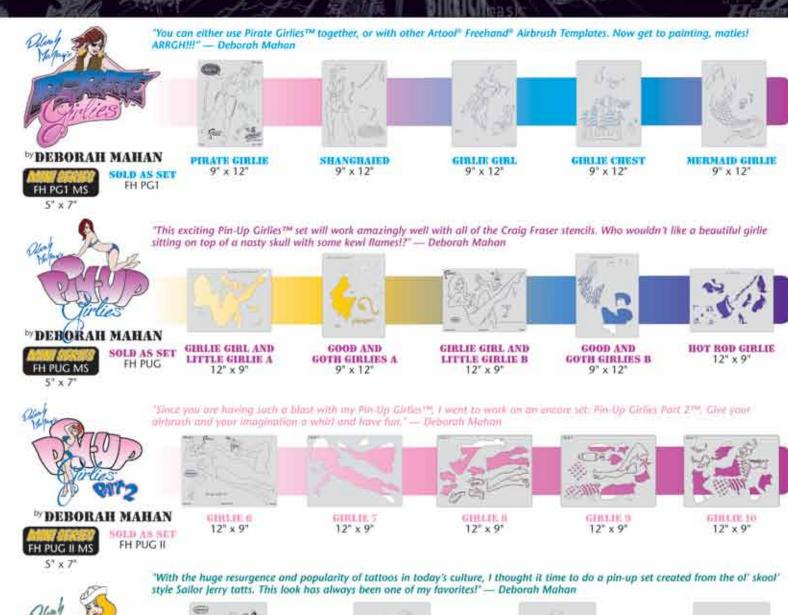


"Tribal Masters II® Cornered™ from Artool® makes it easy to master symmetrical framework tribal designs - in minutes instead of hours - around your artwork or themes which you've created from Tribal Master II® In addition, you can render additional tribal patterns using any of the Tribal Masters® by interfacing Cornered™ with either Tribalnometry™ or Cirque Du Trible™. The various sizes of Tribal Masters II® Cornered™ perform amazingly well for rendering tribal imagery on tanks, fenders, helmets, murals, fine art and illustration... nearly any surface requiring some uber-tribal mojo!" — Steve Vandemon





Deborah Mahan's Girlies are designed for use alone with great results, or with other Artool® Freehand® techniques. Each template in the series is precision-cut and designed to interact either alone or together. Make your Girlies as far out as you want!



FISHY GIBL

9" x 12"

DANCE TYME

9" x 12"

by DEBORAH MAHAN

FH SG MS

5" x 7"

SOLD AS SET

FH SG1

SAILOR'S HEART

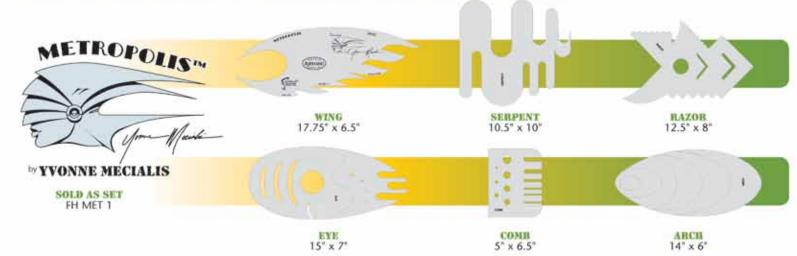
LUCKY LADY

9" x 12"



Yvonne Mecialis has developed her own unique style through the influence of the 1920's Art Deco and Art Modern movements. The smooth elegant lines and sleek designs in her work reflect a new approach to the "modern" look from that era.

"The Metropolis™ Templates are so versatile that they can be used for a myriad of airbrush applications. Whether you're adding an accent to your piece, or creating a sleek futuristic theme. Metropolis™ is a welcomed addition to any artist's tool box!" — Yvonne Mecialis





With the Long Lines Series** of Artool* Freehand* Templates, you can have unlimited length to easily create very long artwork and graphics. This will save you time for achieving professional results.



Dean Loucks paints murals large and small, the most fantastic custom paint and graphics on boats, automobiles and coaches. He is a master of applying the changing pearl effects and gradients that fade color over a stretch of 40 feet and are not blotchy. With his Artool® Long Lines Series™, Wired™, Dean helps you achieve some of those large effects easily! "Can you handle the attention?"



SOLD AS SET FH LL 1

FH SK9 MS FH KM7 MS FH PUG II MS FH KKFX21 MS FH TM 14MS

FH FOR 5 MS







FH TF1 MS

FH PUG MS

FH SK24 MS

FH TM 7 MS



FH SK32 MS

FH SPFX 7 MS

FH PG1 MS









FH SK4 MS

ARTOOL

At the size of a business card, the Artool® Freehand® Airbrush Templates can be used to easily render images on the smallest projects, including RC cars, 1/8 - 1/25 scale models, diecast kustoms and the complete graphics on your vehicle - as long as it's only 2 or 3 inches long!

When tabs are cut on the Nano Series™ Templates, each Nano measures 2" x 3.5"

Those of you who are true medieval monster fans know exactly what we created when you saw the name Draco™ ...yep, dragons Kick Dragon Buttill - Craig Fraser



Each Nano measures 2" x 3.5"

The Skullophenia™ NANOS prove that no matter how small your templates are, there can always be room for skulls.







ARCHITECTU

Each Nano measures 2" x 3.5"

"I have created and perfected the technique for rendering dramatic realistic interpretations of True Fire in a NANO sizel" — Mike Lavallee



FH NS 3





Each Nano measures 2" x 3.5"



"Island FX™ is designed to give you a little vacation break. Create your own little holiday on a project small enough to fit in your carry-on! Dennis Mathewson

FH NS T

'Kanji Motto™ gives small projects a touch of Japanese Culture! Use them individually or group them together Dennis Mathewson

TikivilleTM is my own little world of Polynesian paradise. They even fit in your wallet so you are always protected with tiki power!" - Dennis Mathewson







Each Nano measures 2" x 3.5" FH NS 5








FH NS 6

Each Nano measures 2" x 3.5"

TEMPLATES **INSTRUCTION VIDEOS AND DVDS**

Artool® presents instructional videos by renowned airbrushers Mike Lavallee, Bob Soroka and Eddie Young which illustrate the expert strategies and secret tips 'n tricks to make your artwork exceptional! You'll see many examples, shortcuts and color formulas that will allow you to make your own artwork flow much easier and faster with professional results.



Artool® Freehand® Airbrush Template Video and DVD by Eddie Young

Step into the studio of **Eddie Young** as he demonstrates his **Artool® Freehand® Airbrush Templates** in a sixty minute airbrush instruction video and digitally remastered DVD. "A must for any airbrush artist!" — Airbrush Magazine

ARTOOL FREEHAND AIRBRUSH VIDEO NTSC FHV PAL ARTOOL FREEHAND AIRBRUSH VIDEO PAL FHV 1 DVD ARTOOL FREEHAND AIRBRUSH VIDEO DVD

Approximate Run Time: 60 minutes • Color





Artool® Freehand® Airbrush DVD by Bob Soroka

Watch as Bob Soroka walks you through his creation on the front cover of the DVD packaging using Artool's Signature Series Essential Seven Templates™.

"Artool® Templates are the ultimate weapons for your airbrush arsenal!"

FHV 2 DVD

Approximate Run Time: 45 minutes • Color



Artool® Instructional TRUE FIRE® Template DVD by Mike Lavallee

Watch as Mike Lavallee airbrushes with his Artool® True Fire® Templates to create his blazing masterpieces! Create your own heat with the **Artool® True Fire® Templates**.

"This ain't your daddy's flame job!" **FH TF DVD**

Approximate Run Time: 37 minutes • Color

Double-Colored and Translucent CUTTING MATS

ARCHITECTURAL SCALES



The **Artool® CUTTING MATS** are made of a 3-ply high-tech polymer material, and constructed with a self-healing surface to hold up under repeated use with art and mat knives or rotary cutters. The calibrated inch grid lines make cutting easy. If an **Artool® CUTTING MAT** should become bent or distorted, simply heat it in sunlight or hot water until it becomes pliable and then lay the mat flat.

GRAY/BLACK

FFCMA4/OG 8.5" x 12" - 22 x 30 cm FFCMA3/OG 12" x 18" - 30 x 45 cm FFCMA2/OG 18" x 24" - 45 x 60 cm FFCMA1/OG 24" x 36" - 60 x 90 cm

TRANSLUCENT

FFCMA4/FT 8.5" x 12" - 22 x 30 cm FFCMA3/FT 12" x 18" - 30 x 45 cm FFCMA2/FT 18" x 24" - 45 x 60 cm FFCMA1/FT 24" x 36" - 60 x 90 cm



The opposite bevel **ARCHITECTURAL SCALES** in 1/16" & 1/32" and 1/4" & 1/8" permanent photo-etched continuous calibrations in two sizes are manufactured from tempered aircraft aluminum with continuous calibrations.

 1/16" & 1/32"
 1/4" & 1/8"

 AS1632-A
 12"
 AS1418-A
 12"

 AS1632-B
 6"
 AS1418-B
 6"



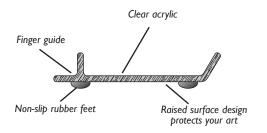
tent No. D368.929

Made in U.S.A.

The Ultimate Bridge Never smudge your artwork again!



With the non-flexing **ARTIST BRIDGE** you will never smear or smudge your artwork again because you are always resting an 1/8" above your work. The clear acrylic allows you to keep an eye on your work at all times. You can control all soft and wet mediums with confidence, whether rendering details or cutting in accurate line work. Use paintbrush, pastels, charcoal, markers or airbrush with professional results every time!



CLEAR ACRYLIC

MRC-12 12" = 30 cm MRC-18 18" = 46 cm

CUTTINGRAIL

Patent No. D360,149

Cut Straight and Safe!



Thanks to the patented raised-edge design, the **CUTTINGRAIL®** prevents sharp blades from hopping over the top and cutting your fingers. The non-slip backing locks onto any surface for extra protection and safety. Cut sign vinyl, paper, board, frisket or textiles the safe way!

Tempered aircraft aluminum - Strong and rigid as steel!

Non-slip backing

Raised edge design protects your fingers

METALLIC SILVER

CR-6	6" = 15 cm
CR-12	12" = 30 cm
CR-15	15" = 38 cm
CR-18	18" = 46 cm
CR-24	24" = 61 cm
CR-30	30" = 76 cm
CR-36	36" = 92 cm





masking film which can be effectively used with most mediums. Available in matte and gloss finish, it has a translucent backing sheet for easy handling, cuts cleanly and can be removed from nearly every working surface. Artool® Talket Tilm can be used in a variety of masking applications — from creating your own stencils to protecting your work from excessive handling.

- Available in matte and gloss finishes
- O Low-tack self-adhesive film
- Won't wrinkle, bleed or flutter under airbrush spray
- O Can be removed and/or repositioned easily

"Artool® FAIMETFILM performs like it's supposed to, making the tedious and technical part of the airbrush experience enjoyable and more predictable."

— Michael Cacy

MATTE

- F 301 10" x 4 yds. Roll
- F 302 14" x 4 yds. Roll
- F 303 24" x 4 yds. Roll
- F 304 24" x 10 yds. Roll
- F 310 10 x 15" Sheets (8 ea. Per Pack)
- F 311 20 x 24" Sheets (10 ea. Per Pack)

GLOSS

- F 401 10" x 4 yds. Roll
- F 402 14" x 4 yds. Roll
- F 403 24" x 4 yds. Roll
- F 404 24" x 10 yds. Roll
- F 410 10 x 15" Sheets (8 ea. Per Pack)
- F 411 20 x 24" Sheets (10 ea. Per Pack)

ULTRA MASK



The adhesive backing will not release and will stay on your painting, even when retouch lacquer is applied.

- Tinted film for easy reference and workability
- O Low tack with secure adhesive strength (safe for artwork)
- $\\ \hbox{$\odot$ Maximum stretch for irregularly shaped surfaces}$
- SOLVENT PROOF Can be used with water-based and solvent-based paints.

"The kewlest thing about Artool® ULTRA MASK is that this film has a paper backing so you can run it through your plotter/cutter. I like it when a product can multi-task!"

— Craig Fraser

F-501 24" x 5 yds. Roll F-503 9" x 6.5 ft. Roll

F-502 24" x 10 yds. Roll F-504 9" x 11" Sheets (5 ea. Per Pack)





works well on any surface. It is especially suited for canvas applications and can be used on gesso board, Claybord, illustration board and especially watercolor papers. The adhesive backing will not release and will stay on your painting, even when retouch lacquer is applied.

- Easy to apply medium-tack adhesion to porous surfaces
- Won't wrinkle, bleed or flutter under airbrush spray
- Won't lift up paint when removed and/or repositioned
- SOLVENT PROOF Can be used with water-based and solvent-based paints.

"Art mask is probably the best frisket tool that I have ever used. It is THE frisket for watercolors!"

— Kirk Lybecker

F-201 18" x 10 yds.

F-202 18" x 25 yds.

Hobby Masking Film



Hobby Mask is a new clear adhesive airbrushing film, which is solvent-proof and can adhere to irregular and odd contours. It is especially suited for model-making applications, such as scale autos, RC car bodies, camouflage, armor patterns, weathering accents, racing stripes, modern geometric designs and nearly any airbrush or paint masking application.

- Great for detailed applications
- Perfect for compound surfaces
- SOLVENT PROOF Can be used with water-based and solvent-based paints.

"Artool® Hobby MdSk makes fast work out of masking. A must for all model builders and hobbyists!"

- RC Car Action Magazine

HM-1 6" x 10 yds.



HobbyMask is in a smaller size! HobbyMask Mini Series can be used much smaller projects, such as 1/8th - 1/25th model scales, RC cars, model airplanes and trains, model cars and kits, figure models, body art and a myriad of kustom automotive applications!



Adhesive-Backed Masking Film



repositionable masking film. It is especially suited to conform to curved and irregular surfaces such as motorcycle tanks, helmets and automotive shapes for painting. It is a clear, thin film that cuts very easily and can be effortlessly manipulated and repositioned with your artwork always in view. Excellent for fine artists, auto graphics painters, sign painters, hobbyists, modelers, sculptors and general airbrushers.

- Medium-tack adhesion to non-porous surfaces
- Won't wrinkle, bleed or flutter under airbrush spray
- Won't lift up paint when removed and/or repositioned
- SOLVENT PROOF Can be used with water-based and solvent-based paints.

"Mask is a product that has been needed for years in custom automotive painting. Now I can paint on motorcycle tanks like I paint on canvas. Thanks, Artool®!"

Richard Sturdevant

F-101 18" x 10 yds. F-102 18" x 25 yds.





F 105 MS 6" x 10 yds.

StretchMask is in a smaller size! StretchMask Mini Series can be used on smaller scale projects, for kustom automotive painting applications, model cars and kits and a variety of other projects requiring a masking film for curved or compound surfaces.

22.

